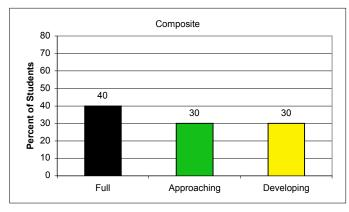
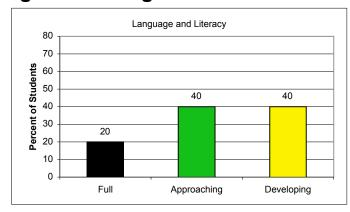
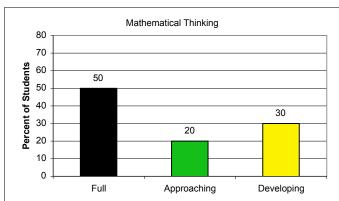
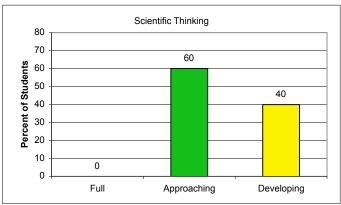
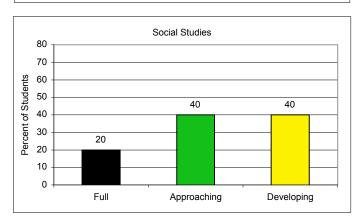
MD School for the Deaf - Percentage of Kindergarten Students

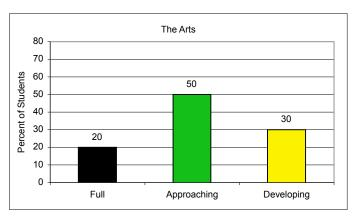


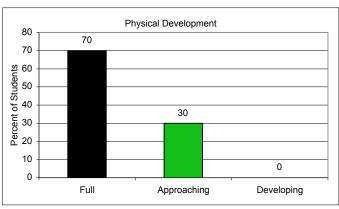


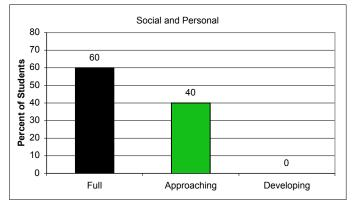










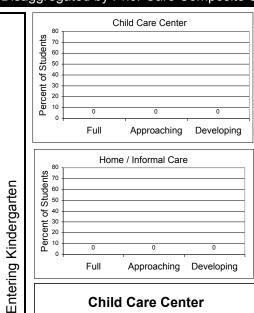


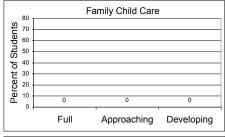
MD School for the Deaf - Percentage of Kindergarten Students																								
	Social and Personal			Language and Literacy			Mathematical Thinking			Scientific Thinking			Social Studies			The Arts			Physical Development			Composite		
	Full	Approaching	Developing	Full	Approaching	Developing	Full	Approaching	Developing	Full	Approaching	Developing	Full	Approaching	Developing	Full	Approaching	Developing	Full	Approaching	Developing	Full	Approaching	Developing
Race/Ethnicity			I																					
American Indian/Alaskan Native	*	*	*	*	*	*	*	*	*	*	*	*	*	*	*	*	*	*	*	*	*	*	*	*
Asian/Pacific Islander	*	*	*	*	*	*	*	*	*	*	*	*	*	*	*	*	*	*	*	*	*	*	*	*
African American	67	33	0	17	50	33	50	17	33	0	67	33	17	50	33	17	67	17	67	33	0	33	50	17
White	*	*	*	*	*	*	*	*	*	*	*	*	*	*	*	*	*	*	*	*	*	*	*	*
Hispanic	*	*	*	*	*	*	*	*	*	*	*	*	*	*	*	*	*	*	*	*	*	*	*	*
Gender																								
Male	*	*	*	*	*	*	*	*	*	*	*	*	*	*	*	*	*	*	*	*	*	*	*	*
Female	71	29	0	29	43	29	57	29	14	0	71	29	29	43	29	29	43	29	86	14	0	57	14	29
Prior Care																								
Child Care Center	*	*	*	*	*	*	*	*	*	*	*	*	*	*	*	*	*	*	*	*	*	*	*	*
Family Child Care	*	*	*	*	*	*	*	*	*	*	*	*	*	*	*	*	*	*	*	*	*	*	*	*
Head Start	*	*	*	*	*	*	*	*	*	*	*	*	*	*	*	*	*	*	*	*	*	*	*	*
Home / Informal Care	*	*	*	*	*	*	*	*	*	*	*	*	*	*	*	*	*	*	*	*	*	*	*	*
Non-public Nursery	*	*	*	*	*	*	*	*	*	*	*	*	*	*	*	*	*	*	*	*	*	*	*	*
Pre-Kindergarten	56	44	0	22	33	44	44	22	33	0	56	44	22	33	44	22	44	33	78	22	0	44	22	33
Special Education														·		·	,			·				
Yes	60	40	0	20	40	40	50	20	30	0	60	40	20	40	40	20	50	30	70	30	0	40	30	30
No	*	*	*	*	*	*	*	*	*	*	*	*	*	*	*	*	*	*	*	*	*	*	*	*
Limited English Proficiency											,			,		'								
Yes	*	*	*	*	*	*	*	*	*	*	*	*	*	*	*	*	*	*	*	*	*	*	*	*
No	60	40	0	20	40	40	50	20	30	0	60	40	20	40	40	20	50	30	70	30	0	40	30	30
Free and Reduced Price Meals																								
Yes	*	*	*	*	*	*	*	*	*	*	*	*	*	*	*	*	*	*	*	*	*	*	*	*
No	60	40	0	20	40	40	50	20	30	0	60	40	20	40	40	20	50	30	70	30	0	40	30	30
Aggregated Data	60	40	0	20	40	40		20	30	0	60	40	20	40	40	20	50			30	0	40	30	30
* = fewer than 5	May			00%			undin																	


					M	D Sch	nool f	or the	Deaf	- Num	ber o	f Kind	derga	rten S	tuder	nts								
	Social and Personal			Language and Literacy			Mathematical Thinking			Scientific Thinking			Social Studies			The Arts			Physical Development			Composite		
	Full	Approaching	Developing	Full	Approaching	Developing	Full	Approaching	Developing	Full	Approaching	Developing	Full	Approaching	Developing	Full	Approaching	Developing	Full	Approaching	Developing	Full	Approaching	Developing
Race/Ethnicity																								
American Indian/Alaskan Native	*	*	*	*	*	*	*	*	*	*	*	*	*	*	*	*	*	*	*	*	*	*	*	*
Asian/Pacific Islander	*	*	*	*	*	*	*	*	*	*	*	*	*	*	*	*	*	*	*	*	*	*	*	*
African American	4	2	0	1	3	2	3	1	2	0	4	2	1	3	2	1	4	1	4	2	0	2	3	1
White	*	*	*	*	*	*	*	*	*	*	*	*	*	*	*	*	*	*	*	*	*	*	*	*
Hispanic	*	*	*	*	*	*	*	*	*	*	*	*	*	*	*	*	*	*	*	*	*	*	*	*
Gender																								
Male	*	*	*	*	*	*	*	*	*	*	*	*	*	*	*	*	*	*	*	*	*	*	*	*
Female	5	2	0	2	3	2	4	2	1	0	5	2	2	3	2	2	3	2	6	1	0	4	1	2
Prior Care																								
Child Care Center	*	*	*	*	*	*	*	*	*	*	*	*	*	*	*	*	*	*	*	*	*	*	*	*
Family Child Care	*	*	*	*	*	*	*	*	*	*	*	*	*	*	*	*	*	*	*	*	*	*	*	*
Head Start	*	*	*	*	*	*	*	*	*	*	*	*	*	*	*	*	*	*	*	*	*	*	*	*
Home / Informal Care	*	*	*	*	*	*	*	*	*	*	*	*	*	*	*	*	*	*	*	*	*	*	*	*
Non-Public Nursery	*	*	*	*	*	*	*	*	*	*	*	*	*	*	*	*	*	*	*	*	*	*	*	*
Pre-Kindergarten	5	4	0	2	3	4	4	2	3	0	5	4	2	3	4	2	4	3	7	2	0	4	2	3
Special Education																								
Yes	6	4	0	2	4	4	5	2	3	0	6	4	2	4	4	2	5	3	7	3	0	4	3	3
No	*	*	*	*	*	*	*	*	*	*	*	*	*	*	*	*	*	*	*	*	*	*	*	*
Limited English Proficiency	·																							
Yes	*	*	*	*	*	*	*	*	*	*	*	*	*	*	*	*	*	*	*	*	*	*	*	*
No	6	4	0	2	4	4	5	2	3	0	6	4	2	4	4	2	5	3	7	3	0	4	3	3
Free and Reduced Price Meals		- 1						_			- 1			1							_			
Yes	*	*	*	*	*	*	*	*	*	*	*	*	*	*	*	*	*	*	*	*	*	*	*	*
No	6	4	0	2	4	4	5	2	3	0	6	4	2	4	4	2	5	3	7	3	0	4	3	3
Aggregated Data	6	4	0	2	4	4	5	2	-	0	6		2		4	2		3	7	3	0	4	3	
* = fewer than 5	• • •	- 1					<u> </u>			•	• 1	•					, ,	Ū		, ,				

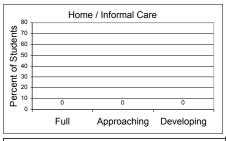
MD School for the Deaf 2007-2008

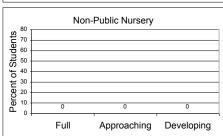
Disaggregated by Prior Care Composite Score

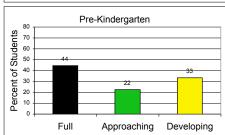












Child Care Center

Child care provided in a facility, usually nonresidential, that for part or all of the day provides care to children in the absence of the parent. Centers are licensed by Child Care Administration.

Family Child Care

Regulated care given to a child younger than 13 years old, in place of parental care for less than 24 hours a day, in a residence other than the child's residence and for which the provider is paid. Regulated by Child Care Administration.

Head Start

Pre-school programs for 2 to 5 year olds from low income families; licensed by Child Care Administration and/or local boards of education.

Home/Informal Care

Care by parent(s) or a relative.

Non-Public Nursery School


Pre-school programs with an educational focus for 3 & 4 year olds; approved or exempted by the Maryland State Department of Education; usually part-day, nine months a year.

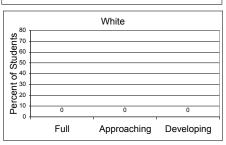
Pre-kindergarten

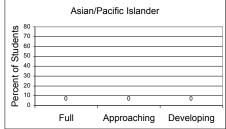
Public school prekindergarten education for four-vear-old children. Administered by local boards of education and regulated by the Maryland State Department of Education (MSDE).

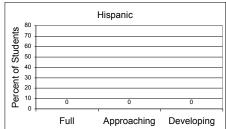
Disaggregated by Race / Ethnicity Composite Score

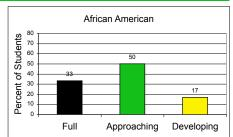








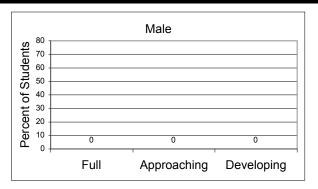


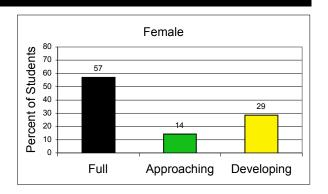


MD School for the Deaf 2007-2008

Disaggregated by Gender Composite Score

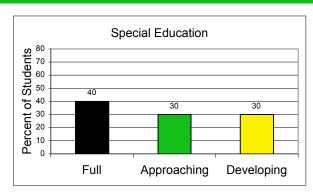
Entering Kindergarten

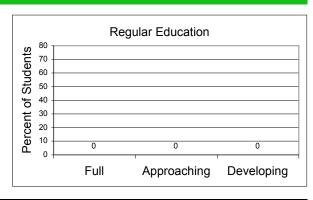




Disaggregated by Special Education Composite Score


Entering Kindergarten

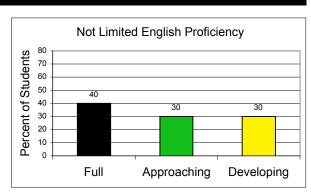




Disaggregated by Limited English Proficiency Composite Score

Entering Kindergarten





Disaggregated by Free and Reduced Price Meals Composite Score

Entering Kindergarten



