Maryland's Preschool for All Business Plan: A Draft Proposal

Maryland State Department of Education

September 2008

MARYLAND STATE BOARD OF EDUCATION

Mr. James H. DeGraffenreidt, Jr. President Mr. Blair G. Ewing Vice President

> Dunbar Brooks Dr. Lelia T. Allen Dr. Mary Kay Finan Rosa M. Garcia Richard L. Goodall Dr. Charlene M. Dukes Dr. Karabelle Pizzigati Dr. Ivan C.A. Walks Kate Walsh D. Derek Wu

Nancy S. Grasmick Secretary/Treasurer of the Board State Superintendent of Schools

Rolf Grafwallner

Assistant State Superintendent Division of Early Childhood Development

> Martin O'Malley Governor

The Maryland State Department of Education does not discriminate on the basis of race, color, sex, age, national origin, religion, or disability in matters affecting employment or in providing access to programs. For inquiries related to departmental policy, contact the Equity Assurance and Compliance Branch, Maryland State Department of Education, 200 W. Baltimore Street, Baltimore, Maryland 21201. 410.767.0433 (voice) 410.767.0431 (fax) 410.333.6442 (TTY/TDD)

For more information about the contents of this document, contact 410.767.0335.

©Maryland State Department of Education 2008

Table of Contents

| Executive Summary 1 | L |
|---|---|
| 1. Information on Prekindergarten Services in Maryland | 3 |
| a. Type of Services3 | |
| b. History4 | |
| c. Site Selection4 | |
| d. Personnel······5 | |
| e. Economic/Accounting8 | |
| f. Enrollment | |
| <i>g. Legal</i> 10 | |
| h. Operations11 | |
| <i>i. Future Plans</i> 13 | |
| 2. Market Analysis | 5 |
| a. Customers16 | |
| b. Capacity19 | |
| c. Competition or Collaboration21 | |
| d. Competitive Advantages and Disadvantages24 | |
| 3. Market Strategy 25 | 5 |
| 4. Management 26 | 5 |
| 5. Financial | 3 |
| a. Sources and Uses28 | |
| b. Preschool for All – Cost Calculations for Prekindergarten at Qualified Vendors29 | |
| c. Preschool for All - Operation of Prekindergarten | |
| Attachment A |) |
| Attachment B 43 | 3 |

Maryland's Preschool for All Business Plan

Executive Summary

Maryland's prekindergarten program currently offers publicly funded educational services to all four-year-old children from families with economically disadvantaged backgrounds (i.e., 185% of the federal poverty guidelines) or who are homeless. The mandate for access to prekindergarten was established in 2002 by the Bridge to Excellence of Public Schools Act. The overall goal of the program is to provide learning experiences to help at-risk children develop and maintain the basic literacy, cognitive, social, emotional, and physical skills necessary for successful school performance.

Prekindergarten services are regulated by the State and administered by local boards of education as part of the K-12 public school system or by qualified vendors, i.e., Head Start programs, state or nationally accredited child care centers, or nonpublic schools approved by MSDE to provide prekindergarten.

In December 2007, the Task Force on Universal Preschool Education, established by statute, submitted a report to the Governor recommending the expansion of prekindergarten to all fouryear olds. It reiterated the support for the prekindergarten mandate under the Bridge to Excellence law. It called for offering prekindergarten at all types of early childhood programs, provided that the same standards which currently define the program are met. The Task Force called the program *Preschool for All*. The Task Force also charged MSDE to develop a business plan, including cost estimates for expanding the program.

The business plan proposes three major tenets which define Preschool for All:

- *Preschool for All* would be a supplement to the existing Bridge to Excellence mandate for prekindergarten;
- MSDE would have oversight and be accountable for implementing *Preschool for All*;
- Funding for *Preschool for All* would be shared by state and local governments. MSDE would establish a categorical fund program similar to the now-defunct Extended Elementary Education Program (EEEP)

In school year 2007-08, local school systems enrolled 27,200 prekindergarteners. About 60 percent of prekindergartners are eligible under the mandate. The remaining 40 percent have been enrolled for educational needs. The expansion of *Preschool for All* to provide access to four-year olds of families with household income at or below 300 percent of poverty guidelines would cost \$20 million. The expansion to all four-year olds who are expected to matriculate to public kindergarten would cost \$120 million. Seventy percent of the total costs would be borne by the State and 30 percent by local governments.

The cost per child calculations are based on base costs for the operation of a prekindergarten classroom and enhancement costs to meet the improved quality standards, including parity in

compensation for state certified teachers. The combination of base and enhancement costs at non-public facilities, such as accredited child care centers, nursery schools, Head Start, or Family Child Care Networks, are estimated to be \$2,700 for a half-day prekindergarten block and an estimated \$5,300 per child for a full-day prekindergarten. The cost calculations of the base costs take into account the tuition discount of 22 to 57 percent for parents purchasing child care <u>and</u> prekindergarten services at the same facility.

MSDE will also have to develop an infrastructure to improve the qualifications of early care teachers in the field and foster strategies to increase the number of state certified teachers in early childhood education. It will build on the existing capacity of the State's Credentialing System which includes career pathways and scholarships for child care teachers. The infrastructure will also include improved access to part-time continuing education at post-secondary institutions offering degree programs in early childhood education. A relatively new career pathway for those with related degrees is the Maryland Approved Alternative Preparation Program (MAAPP) which is designed for individuals with a Bachelor's degree or higher who did not complete a tradition teacher certification program in early childhood education but who are interested in teaching in a prekindergarten classroom.

The proposed *Preschool for All* business plan is designed to outline the direction for implementing the program during the second decade of the 2000s. Its emphasis on maintaining unified standards at all early childhood settings and its streamlined funding mechanism serve as an adequate response to the increasing demands among families of young children who are looking for access to prekindergarten in Maryland.

1. Information on Prekindergarten Services in Maryland

a. Type of Services

Maryland's prekindergarten program currently offers publicly funded educational services to four-year-old children from families with economically disadvantaged backgrounds (i.e., 185% of the federal poverty level as measured by eligibility to receive free and reduced price meals, or FARMS) or who are homeless.

The overall goal of the program is to provide learning experiences to help at-risk children develop and maintain the basic literacy, cognitive, social, emotional, and physical skills necessary for successful school performance.

Prekindergarten services are administered by local boards of education as part of the K-12 public school system or by qualified vendors, i.e., state or nationally accredited child care centers or nonpublic schools approved by MSDE, to provide prekindergarten program services. Services are offered at local public elementary schools in attendance areas where there are eligible children or at qualified vendors that partner with local school systems (LSSs).

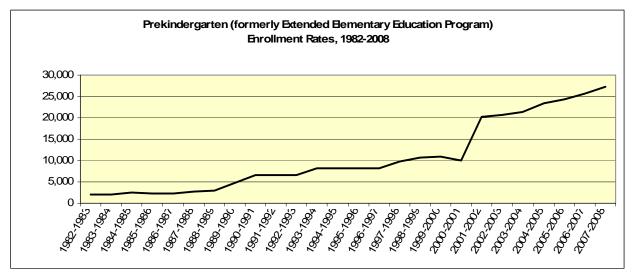
According to prekindergarten regulations, program eligibility is limited to 4-year-old children who are from "economically disadvantaged backgrounds," which is operationalized by adopting the USDA income guidelines for free and reduced meals (FARMS; i.e., 185% of the federal poverty level), or homeless. If vacancies remain after serving all eligible children seeking services, LSSs may enroll 4-year-old children who are not from families with economically disadvantaged backgrounds but who represent a student population that exhibits a lack of school readiness in the domains of personal and social development, language and literacy, mathematical thinking, scientific thinking, social studies, the arts, or physical development and health (e.g., English language learners). LSSs must choose whether to include these subgroups in their programs and identify such in their policies.

Evaluation results from the Maryland Model for School Readiness (MMSR) kindergarten assessment indicate that since 2001, when school readiness data were first collected, the percentage of children fully ready for kindergarten has significantly grown from 49 percent to 68 percent in 2007. Specifically, as the prekindergarten program has expanded to serve all children from economically disadvantaged backgrounds, the percentage of kindergarteners eligible for free and reduced-price meals who were fully ready for school increased from 34 percent to 59 percent. Of those children entering kindergarten in 2007 who were previously enrolled in Maryland's prekindergarten program, 70 percent were assessed to be fully ready for school, compared to only 57 percent of kindergarteners who did not previously attend any preschool program and stayed at home or in informal care with a relative or family friend. These results suggest that the increased investment in early education is producing significant outcomes. Prekindergarten program costs are funded in one of two ways, depending on the LSS. In its seminal report on reforming school finance in Maryland, the Thornton Commission on Education Finance, Equity, and Excellence recommended that all economically disadvantaged children would have access to publicly funded prekindergarten programs. Panel experts, viewing prekindergarten as a prevention program to boost student achievement, estimated the costs for these programs, which were included as an additional weight for students of economic

disadvantage in the calculation of compensatory education programs. For school systems that were already offering prekindergarten programs, funding for programs costs were included in the base budgets of LSSs.

b. History

Maryland was one of the first States to offer a state-funded prekindergarten program. In 1980, Maryland's prekindergarten program began as a pilot program in Baltimore and Prince George's Counties and was later expanded as a state-wide initiative under the Extended Elementary Education Program (EEEP). Under the Bridge to Excellence in Public Schools Act (the "Thornton law") of 2002, local boards of education were required to expand existing state prekindergarten programs by 2007-08 in order to accommodate all eligible four-year-old children seeking enrollment. Prior to 2007-08, enrollment was based upon availability of prekindergarten sites. This Act required the establishment of new and expanded sites, thus, allowing additional low-income and at-risk children to be enrolled.



Source: MSDE EEEP and Public Prekindergarten Enrollment Data.

c. Site Selection

In 2002, Bridge to Excellence restructured the State's educational finance system, increasing funding for kindergarten through 12th grade education in Maryland by \$1.8 billion over a period of six years. A portion of the State's investment was used to increase access to full-day kindergarten and prekindergarten. The Act required that each LSS develop a facilities plan identifying appropriate prekindergarten sites to guarantee that all eligible children in its jurisdiction had access to a publicly funded prekindergarten program by 2007-08. Noting the lack of available classroom space within the public elementary schools to accommodate prekindergarten in addition to full-day kindergarten, MSDE provided a non-regulatory guidance in April 2005 which offered LSSs several options to meet regulatory demands. Among the options was the collaboration with non-public school vendors, including state or nationally accredited child care centers, MSDE-approved nursery schools, and Head Start programs. MSDE's guide specifies that the existing prekindergarten regulations apply to the non-public settings, as well.

For example, to expand its prekindergarten sites, Baltimore City Public Schools has added new programs each year—16 programs in 2007-08 and 21 programs in 2008-09—with some programs in public schools and others in Head Start or child care centers that have partnered with the City. As a first priority, prekindergarten programs were added to elementary schools that have Title I status and to schools identified as in need of improvement. Then programs were added based on need. BCPS does not use relocatables at their schools to add classroom space. Instead, they have opened three early learning centers in zones where there was a demand for prekindergarten but no existing prekindergarten program due to limited classroom space. One early learning center is housed in Heritage High School where there is available classroom space due to lower school enrollment rates. Children whose home school does not have prekindergarten or who are on a wait list are provided placement in one of the early learning centers.

MSDE also strengthened the local public school and early childhood partnerships by establishing and maintaining Judith P. Hoyer Early Child Care and Education Centers (Judy Centers), as well as pilot partnership projects under The Judith P. Hoyer Early Child Care and Education Preschool Services Grant (a.k.a., Preschool Services Grant). There are currently Judy Center programs in 21 of the 24 jurisdictions in Maryland (all but Anne Arundel, Harford, and Somerset Counties) and six Preschool Services grant partnerships for 2008-09 (in Baltimore City, Carroll, Frederick, Howard, Prince George's, and Worcester Counties). The Preschool Services grant is a competitive grant available to any early childhood provider in the State who can offer prekindergarten services based on the 10 Quality Benchmarks for Quality Preschool Education stated in the Task Force on Universal Preschool recommendations report¹. For the 2008-09 school year, MSDE received a total of 13 proposals of which six were accepted and funded at an amount of up to \$105,000. The six providers-five child care centers and one Head Start center—partner with their local school systems to operate prekindergarten sessions for eligible children at their sites, adopting the same standards of the existing prekindergarten program in their respective school systems. The funding covers the costs of the certified teacher's salary and benefits, start-up materials, and in some cases, families' registration fees and classroom supply fees.

d. Personnel

Prekindergarten programs are required to have two teachers in each classroom with a teacher-tostudent ratio of 1 to 10. Lead classroom teachers are required to be have a Bachelor's degree and assistant teachers have at least a high school degree. There are currently two tracts toward becoming a prekindergarten teacher. The traditional method is to complete an approved 4-year teacher preparation program, which leads to a certification in early childhood education. Students must pass the Praxis 1 examination, which tests reading, writing, and math, and the Praxis 2 examinations in Early Childhood: Content Knowledge and Principles of Learning and Teaching: Early Childhood. In addition, as part of state standards, students in teacher education programs must complete a supervised internship experience in a professional development school (PDS).

¹ Maryland State Department of Education (2007). *Preschool for All in Maryland – Recommendations of the Task Force on Universal Preschool Education to the Governor and the General Assembly as Required by HB 1466*, p. 43

The second pathway is to complete a Maryland Approved Alternative Preparation Program (MAAPP). The MAAPP is designed for individuals with a Bachelor's degree or higher who did not complete a traditional teacher certification program in early childhood education but who are interested in teaching in a prekindergarten classroom. These individuals must meet specific requirements for entry into the MAAPP, including satisfactory GPA, participation in standardsbased pre-employment training that includes Elementary Reading Processes and Acquisitions or Secondary Reading in the Content Areas Part I, as well as qualifying scores on the Praxis I and Praxis II content assessments, or comparable state-approved assessments (e.g., SAT combined score of 1000 before 1995 and 1100 after 1995; GRE combined score of 1000). Individuals accepted into the MAAPP complete an internship within a LSS lasting four to eight weeks, depending on the experience of the candidate. Interns are assigned to a classroom with a mentor teacher who provides daily supervision; they observe their mentor teacher and other teachers in the school, participate in professional development activities within the school, and take part in before and after school activities. After the successful completion of the supervised internship, interns receive a Resident Teacher Certificate from MSDE and employment as a Resident Teacher in the Maryland LSS that sponsored the internship. Resident Teachers receive ongoing support and mentoring throughout their employment, after which they earn their Standard Professional Certificate from MSDE.

Under the No Child Left Behind Act of 2001 (NCLB), teachers must be reach the State standard of "highly qualified." To be deemed highly qualified in Maryland, teachers must have: 1) a bachelor's degree, 2) full state certification or licensure, and 3) prove that they know each subject they teach. Through a regulatory design called High, Objective, Uniform State Standard of Evaluation (HOUSSE), NCLB allows current teachers to meet "highly qualified" requirements through a combination of teaching experience, a professional advance certification, and demonstrated subject matter competency acquired over time in the profession.

The teacher certification requirements for Maryland's prekindergarten program far exceed those of other early childhood programs offered in Maryland. No other program requires teachers to have a valid state certificate in early childhood education. However, the importance of teacher education is being recognized nationally. Head Start recently issued a mandate requiring at least 50 percent of Head Start teachers nationally to have a Bachelor's degree in early childhood education or a related field by 2013. The National Association for the Education of Young Children, with the largest accreditation body of early childhood education programs, recently stated their goal to have all teachers in NAEYC-accredited sites (e.g., private child care centers) to have their Bachelor's degree by 2020. According to the 2007 Early Childhood Education Staff Qualification and Retention survey conducted by MSDE, only 19 percent of preschool teachers in child care settings across Maryland have a Bachelor's degree, and 14 percent have an Associate's degree and 38 percent some college experience². Only 42 percent hold or are pursuing a degree in early childhood education, elementary education, or a related discipline. The average annual salary of these teachers was \$23,548, compared to an average of \$42,000 for state certified prekindergarten teachers within the LSSs. It is commonly reported that after child care teachers earn their Bachelor's degree, many seek employment in the public school system where they can earn more money and receive state benefits.

² Maryland State Department of Education: *ECE Staff Qualifications and Retention in Maryland: 2006 vs. 2007* (Fact Sheet (08-02), March 2008)

| Program type | Teacher certification requirements | Number of kindergarteners previously enrolled ¹ |
|---|---|--|
| Prekindergarten (income eligibility) | Bachelor's degree and State Certification in Early Childhood Education | 19,844 |
| Non-Public Nursery | Minimum of a Bachelor's degree, or 120 semester hours of college credit | 8,623 |
| Child Care Center | Level 3 Credential according to Maryland's Child Care Credential Program ² | 7,541 |
| Head Start | Child Development Associate ³ | 3,337 |
| (income eligibility) Family Child Care | High school degree plus 18 clock hours of Core of Knowledge training | 2,725 |
| Home/Informal Care | None | 9,216 |

Teacher Certification Requirements and Student 2007-08 MMSR Data by Program Type

¹ Maryland State Department of Education (2008). *Children Entering School Ready to Learn – School Year 2007-08*. Note: The numbers reflect parent responses at the time of kindergarten registration for only those children who were enrolled "most of time" in those settings.

²Consists of a minimum of a Child Development Associate issued by the National Credentialing Program, or 6 semester hours (90 clock hours) of Core of Knowledge training, 2 professional activities, and 1 year of experience working with preschoolers.

³ By 2013, at least 50% of Head Start teachers nationally must have a Bachelor's degree in early childhood education or related field with an equivalent number of courses to a major in early childhood education.

e. Economic/Accounting

Between FY 2003 and FY 2008, over \$1 billion in State aid and over \$600 million in Compensatory Education funds have been provided to LSSs in order to achieve the mandates outlined in the Bridge to Excellence Act. According to the National Institute for Early Education Research (NIEER), Maryland ranks 13th in the nation for total spending on prekindergarten.³

MSDE conducted a survey of three LSSs—one urban (Baltimore City), one suburban (Baltimore County), and one rural (Washington County)—to determine the estimated costs of implementing a new prekindergarten classroom. The table below totals and compares the costs.

| | Baltimore City | Baltimore County | Washington County |
|---|-----------------------|------------------------|----------------------|
| Prekindergarten teacher | | | |
| Base salary | \$41,128 | \$42,000 | \$41,962 |
| Benefits | \$13,572 | \$3,394 ¹ | \$4,500 |
| Prekindergarten aide ² | | | |
| Base salary | \$33,500 | \$16,731 | \$25,055 |
| Benefits | \$11,156 | \$1,352 | \$2,500 |
| Start-up classroom costs for instructional materials, furniture, computer, etc. | \$20,000 | \$22,500 | \$15,951 |
| Transportation costs | \$175,000 | \$10,853 | \$115,640 |
| Indirect costs | Data not available | \$121,500 ³ | \$2,750 |
| Total Costs | \$294,356 | \$213,584 | \$208,358 |

Estimated Program Costs to Implement a New Prekindergarten Classroom in Public School (*Class size of 20 students*)

¹Includes Social Security and worker's compensation; health benefits vary by teacher's plan.

² Work hours for teacher aide varies by LSS.

³ Includes purchasing of relocatable classroom.

⁴ Includes professional development and additional classroom resources.

³ Barnett, W. S., Hustedt, J., Friedman, A. H., Stevenson Boyd, J., Ainsworth, P. *The state of preschool 2007: State preschool yearbook.* (New Brunswick, NJ: National Institute for Early Education Research, 2007).

| LEA | Pre-K Enrollment 2002-03 | Pre-K Enrollment 2007-08 | Change in Enrollment | Positions | Amount | Average amount per additional student |
|------------------|--------------------------------|--------------------------------|-------------------------|-----------|-----------------|--|
| Allegany | 268 | 440 | 172 | 0 | \$324,419.00 | \$1,886.16 |
| Anne Arundel | 1,062 | 1,606 | 544 | 67.5 | \$3,454,397.00 | \$6,349.99 |
| Baltimore City | 3,280 | 3,642 | 362 | 83 | \$1,800,000.00 | \$4,972.38 |
| Baltimore County | 3,341 | 3,604 | 263 | 20.2 | \$565,517.00 | \$2,150.25 |
| Calvert | 341 | 365 | 24 | 0 | \$0.00 | \$0.00 |
| Caroline | 214 | 298 | 84 | 1.5 | \$28,500.00 | \$339.29 |
| Carroll | 213 | 311 | 98 | 7 | \$361,000.00 | \$3,683.67 |
| Cecil | 489 | 521 | 32 | 0 | \$0.00 | \$0.00 |
| Charles | 710 | 798 | 88 | 30 | \$1,067,231.00 | \$12,127.63 |
| Dorchester | 205 | 216 | 11 | 0 | \$0.00 | \$0.00 |
| Frederick | 621 | 873 | 252 | 11 | \$286,888.00 | \$1,138.44 |
| Garrett | 146 | 110 | -36 | 0 | \$293,000.00 | -\$8,138.89 |
| Harford | 927 | 874 | -53 | 18 | \$666,662.00 | -\$12,578.53 |
| Howard | 659 | 956 | 297 | 0 | \$0.00 | \$0.00 |
| Kent | 127 | 119 | -8 | 0 | \$0.00 | \$0.00 |
| Montgomery | 2,415 | 3,046 | 631 | 56 | \$2,174,924.00 | \$3,446.79 |
| Prince George's | 3,047 | 6,640 | 3,593 | 381 | \$25,729,003.00 | \$7,160.87 |
| Queen Anne's | 262 | 328 | 66 | 0 | \$0.00 | \$0.00 |
| St. Mary's | 677 | 765 | 88 | 0 | \$0.00 | \$0.00 |
| Somerset | 138 | 176 | 38 | 0 | \$0.00 | \$0.00 |
| Talbot | 160 | 163 | 3 | 0 | \$0.00 | \$0.00 |
| Washington | 397 | 508 | 111 | 18 | \$485,603.00 | \$4,374.80 |
| Wicomico | 532 | 458 | -74 | 0 | \$0.00 | \$0.00 |
| Worcester | 246 | 362 | 116 | 18 | \$345,000.00 | \$2,974.14 |
| State Total | 20,477 | 27,179 | 6,702 | 711.2 | \$37,582,144.00 | \$5,607.60 |

Actual Costs for LEAs to Expand Prekindergarten Under Bridge to Excellence

MGT of America, Inc. (2007) An Evaluation of the Effect of Increased State Aid to Local School Systems Through the Bridge to Excellence Act: Addendum to Appendix E.

Local school systems which did not indicate any additional costs for prekindergarten viewed the expansion as cost of doing business. Most counties include prekindergarten in their school-based budget. According to Washington County:

"Due to the funding enhancements we have seen over the last several years from the state the prekindergarten program has been expanded in the county along with many other programs to enhance student achievement. The program costs associated with the prekindergarten program are rolled up in our General Fund Budget with the other classroom teacher salaries, supplies and other instructional costs for our elementary program. The financial records for prekindergarten operations are maintained with other programs in our accounting software program. The information is being reported to the school board and MSDE rolled up as part of WCPS Instructional Salaries, Instructional Textbooks & Supplies and Other Instructional Costs, which are categories determined by MSDE. These results are reported to the Board on a monthly basis and to MSDE through the Annual Budget Update and the Master Plan update." To avoid the costs of creating a new classroom space in schools which face overcrowding, some counties, such as Montgomery and Frederick County, have collaborated with existing Head Start programs within the public schools and community child care centers to combine half-day prekindergarten and half-day Head Start, thus providing full-day services to eligible children in the same location and with the same MSDE-certified teacher.

f. Enrollment

According to MSDE 2007-08 school enrollment data, there were 27,179 children enrolled in the state prekindergarten program: 12,050 full-time and 15,129 part-time. Among the 38 U.S. states with state-funded prekindergarten programs, Maryland ranks 10th for access to four-year-olds.⁴ MSDE's official prekindergarten count includes three-year olds which are enrolled in targeted schools. The enrollment of only 4-year olds stands at 24,821. The *Preschool for All* report calls for prekindergarten access to all four-year olds and to allow three-year olds to be included in the program. Enrollment in the Judy Centers, Head Start programs⁵, and early admission to prekindergarten are the reasons why three-year olds are enrolled by public schools programs. However, the Bridge to Excellence mandate covers only four-year-olds from "economically disadvantaged backgrounds." In 2007-08, the first year of the mandate, 13,163 four-year olds (56%) fit that category, while 11,658 four-year olds were enrolled for educational needs.

g. Legal

Maryland's prekindergarten program is codified in statute (i.e., Bridge to Excellence) and in regulation (COMAR 13A.06.02). It defines access as mandated by the statute and defines the scope, eligibility, site selection, and school system responsibilities in regulation. The program's scope is to fund prekindergarten programs for eligible 4-year olds administered by local boards of education or qualified vendors with the overall goal of providing learning experiences to help children develop and maintain school readiness skills for successful school performance. Local school systems may go beyond that scope and enroll children who represent a student population that exhibits a lack of readiness in the social, physical, and cognitive domains of learning. Such student populations are children with disabilities or English language learners.

With the enactment of Bridge to Excellence, local school systems were required to develop a facilities plan identifying appropriate sites to "ensure that a publicly funded prekindergarten program is available to all eligible children in its jurisdiction by 2007-08." The planning process was facilitated through the Master Plan and subsequent Annual Updates, in which local school systems reported on the site selection by school. In 2007-08, more than 80% of all elementary schools offer prekindergarten either on site or as part of a regional site. The Annual Updates also included identified "qualified vendors" which are State or nationally accredited child care centers or a non-public school approved by MSDE which have the capability to meet the prekindergarten regulations.

⁴ Barnett, W. S. et al. *The state of preschool 2007: State preschool yearbook.*

⁵ Namely in Prince George's and Montgomery Counties were the school systems operate Head Start for 3- and 4year-olds under Federal grants.

While the program is available to all eligible children whose parents want to enroll them, it is not mandatory and parents ultimately have the choice whether to participate. Neither the statute nor the regulations require four-year-olds to attend prekindergarten. Its legal mandate is strictly confined for parents to have access if their four-year-olds are eligible. Any expansion of prekindergarten spaces beyond the mandate are subject to the local boards discretion.

h. Operations

Programs must develop and maintain a policy for determining the selection of prekindergarten sites and the eligibility of students. Prekindergarten programs operate an educational program for a minimum of 2 ¹/₂ hours per day, 5 days per week, for 180 days per year, in accordance with the public school calendar established by the local board. Some LSSs (e.g., Prince George's County) have chosen to supplement state funding with local dollars to implement full-day prekindergarten programs (6¹/₂ hours) in designated schools. Each classroom must have one teacher who is state certified in early childhood education and a teacher's aide who has a high school degree. Programs must maintain a staff to student ratio of 1:10 with an average of 20 children per classroom in a given school. Class sizes may increase later in the school year if more eligible children apply for enrollment. Teachers must implement a state-approved preschool curriculum, which aligns with the Voluntary State Curriculum (VSC) for prekindergarten, and many systems implement a modified version of the Work Sampling System, a portfolio-based assessment instrument which is used to collect performance data from children twice a year during the fall and spring⁶. LSSs are required to provide data in the Bridge to Excellence Master Plan needs assessment to indicate progress on prekindergarten program goals. Program hours, i.e., half-day vs. full-day, as well as meals are locally decided and sometimes vary even within LSSs.

All prekindergarten students who attend prekindergarten at the elementary school within their assigned district receive bus transportation. Most schools also provide transportation to students' wrap-around care sites (i.e., child care center, Head Start center, babysitter's home), if the site is within the students' district. In most cases, if a parent chooses another prekindergarten school site outside of their assigned district, or if a student is placed in a site outside their attendance area due to a lack of availability at their home school, then transportation is left to the parent. Additionally, not all LSS provide transportation to students attending prekindergarten at non-public school programs (e.g., parents must provide transportation to students attending Greenbelt Children's Center in Prince George's County); although, some LSSs have expressed that there is not a need for transportation as parents or guardians transport students to the center before school hours and pick up students after school hours. LSSs have reported that transportation is very costly and it is a challenge to provide transportation to students attending prekindergarten outside their districts or in non-public school settings, given the distance and the small number of students. The increased number of school sites and number of children needing transportation has resulted in a need for additional bus routes.

⁶ The modified WSS is also used in kindergarten by all teachers who submit the assessment results at the first quarterly reporting period to MSDE for issuing its annual report, *Children Entering School Ready to Learn*.

Comments reported to MSDE regarding transportation of prekindergarten students include:

"Transportation issues remain one of our biggest challenges, in deciding which session based on geographical location and accommodating the distance traveled. Meeting the needs of parents who change child care settings frequently is also a challenge." –Carroll County

"The challenge we are facing is the difference between the Head Start calendar and the public school calendar. If Head Start is closed during the year and sooner than public school at the end of the year, these students are not able always able to have transportation to the afternoon prekindergarten session. This is very dependent upon the location of the student's residence and the public school." –Worcester County

"Our biggest challenge is to make sure that we match our buses equipped with child restraint systems to the number of students at each school. Another challenge is scheduling service to schools with over-enrollments, in which case students are shifted to nearby schools for Pre-K." – Howard County

"There is an additional expense involved in running mid-day routes for the half-day programs, but historically there were always mid-day routes (prior to the full implementation of full-day Kindergarten). Those routes were maintained for Pre-K." –Queen Anne's County

Across all settings, including public school, child care centers, and nursery schools, prekindergarten providers must meet Code of Maryland Regulations (COMAR 13A.14.02.53A(5)) and provide a building for a center that conforms to all applicable state and local codes, including but not limited to zoning, building, plumbing, gas, electrical, sewage disposal, drinking water, and fire.

Most prekindergarten programs are located within the public schools. During the 2007-08 school year, 81% of all elementary schools in Maryland had a prekindergarten classroom or were part of a regional site. However, in accordance with MSDE's non-regulatory guidance to LSSs, in order to accommodate all eligible children in a given jurisdiction, partnerships may be established with non-public community-based providers who are recognized by MSDE as qualified vendors (e.g., Head Start programs; state or nationally accredited child care centers or nursery school programs).

Under the Preschool Services Grant, partnerships have been developed across various community settings. All Preschool Services Grant must meet the 10 Quality Benchmarks for Quality Preschool Education which were recommended by the Task Force and define the working standards of *Preschool for All*.

In Worcester County Public Schools, there is a partnership between Showell Elementary School and Friends Forever Learning Center. A certified teacher was hired by the public school system to teach a prekindergarten class in the child care center. Holding the prekindergarten class in the child care center allows children of working parents to have access to full-day care, including a 3-hour educational block in the morning and wrap-around care in the early morning and afternoon. There is one continuous setting all day, so children do not need to transition from one school for prekindergarten to another for child care. In Howard County, the Young School Early Education Program was awarded an MSDE grant to provide a prekindergarten program in partnership with Howard County Public School. The Young School has a head teacher state certified in early childhood education, and follows a state-recommended prekindergarten curriculum.

i. Future Plans

In 2006, the Maryland General Assembly approved HB 1466 with the overall purpose of establishing a Task Force on Universal Preschool Education. The appointed Task Force, consisting of fifteen members, convened throughout 2006 and 2007, and subsequently presented their final recommendations, detailed in *Preschool for All in Maryland: Recommendations of the Task Force on Universal Preschool Education—Report to the Governor and General Assembly as Required by HB1466.* The Task Force recommended the expansion of the existing prekindergarten program to all 4-year-olds regardless of their families' financial need, under the nomenclature *Preschool for All.* FY 2009 was designated as a program planning year, followed by a 4-year phase-in period, with the goal of all 4-year-old children whose families want to enroll them being served by 2014⁷. The expanded program will include active partnerships between public schools and non-public preschool programs in order to provide *Preschool for All* in diverse settings, including public schools, private child care centers, Head Start programs, nursery schools, as well as family child care centers.

Preschool for All will follow high standards of quality similar to the existing prekindergarten program that serves 4-year-olds from economically disadvantaged backgrounds, including implementing a state-approved curriculum, employing teachers who are state certified in early childhood education, and, if in a non-public school setting, possessing state or national early childhood accreditation. There will be a phase-in period by which time all lead teachers in the *Preschool for All* program must hold a Bachelor's degree and be state certified in early childhood education. To achieve this goal, scholarships for early childhood teachers will be increased; collaboration between 2- and 4-year teacher education programs will be promoted to modify the current system and accommodate working teachers, such as offering courses during flexible hours; and a state-wide universal preschool salary schedule for teachers in non-public school settings will be developed.

Some LSSs are already discussing plans to implement universal preschool. The Superintendent of Schools in Talbot County is planning to move ahead in establishing universal preschool and has included this expansion in the school budget, which has been submitted to the board for consideration. During a March 2008 Montgomery County Public Schools Board of Education meeting, the Superintendent of Schools identified a "need to begin local discussions and planning with all vested stakeholders for the inception of a universal preschool system with consideration of implementation issues such as identifying the numbers of children currently served in all public and nonpublic preschool programs; gathering demographic and geographic information demonstrating the need for such universal preschool services in communities across the county; gathering input from parents and other stakeholders related to their needs,

⁷ The timeline for *Preschool for All* is subject to the State's budgetary outlook.

preferences, and program offerings; determining local costs; and the process to be used to identify Montgomery County providers of high quality programs."

Things already in place:

- > *Models of collaboration* between LEAs and non-public school programs;
- Teacher certification programs in early childhood education, including AAT in ECE, and the Maryland Approved Alternative Preparation Program (MAAPP) through which degreed individuals can earn their teaching certification;
- The Career and Professional Development Fund, a college scholarship program for early childhood educators to increase the number of certified teachers in the State;
- Maryland Child Care Credential, a voluntary credentialing program for child care professionals working in regulated child care settings, which recognizes providers for their education, experience and professional activity, and awards yearly bonuses to participants;
- Local school system *prekindergarten curriculum* or MSDE recommended preschool curricula, including specified funding for non-public school programs to purchase curricula;
- Statewide system for *early childhood program accreditation*;
- > *Standards* of high-quality prekindergarten programs;
- Existing prekindergarten programs which meet (or readily could meet) the recommended quality benchmarks for prekindergarten programs, as discussed below.

Each year, the National Institute for Early Education Research (NIEER) at Rutgers University examines and rates the quality of state preschool programs across the country. Program quality is assessed on the 10 benchmarks below, which are linked to positive child outcomes in early childhood research. The Task Force on Universal Preschool Education recommended that the State adopt the NIEER 10 Quality Benchmarks for High-Quality Preschool Education as a framework for Maryland's universal preschool program, as they reflect best practices in high quality preschool programs. Maryland's prekindergarten program is currently meeting 9 out of 10 Benchmarks under COMAR.

| NIEER Benchmark | COMAR Requirements for Maryland's Prekindergarten Program | Met |
|--|---|-----|
| 1. <i>Curriculum standards</i> . The state must have comprehensive curriculum standards that are specific to prekindergarten and cover the domains of language/literacy, mathematics, science, social/emotional skills, cognitive development, health and physical development, and social studies. | Programs must implement a state- recommended comprehensive curriculum, MSDE- approved individually developed curriculum, or local school system curriculum that aligns with the MMSR, VSC, and Guidelines for Healthy Child Development and Care of Young Children. | ~ |
| 2. <i>Teacher degree requirement</i> . Lead teachers in both public and private settings must hold at least a bachelor's degree. | Lead teachers in both public and private settings must meet state certification standards. | ~ |
| 3. <i>Teacher specialized training requirement</i> . Pre- service requirements for lead teachers must include specialized training in prekindergarten. Kindergarten endorsements and elementary teaching certificates do not qualify. | Pre-service requirements for lead teachers must include specialized training in early childhood education. | ~ |
| 4. Assistant teacher degree requirement. Assistant teachers are required to hold a CDA or equivalent training. | Assistant teachers must hold at least a high school diploma. | |
| 5. <i>Teacher in-service requirement</i> . Teachers must be required to attend at least 15 clock hours of professional development per year. | Teachers must attend a specified number of hours of approved professional development per year. | ~ |
| 6. <i>Maximum class size</i> . Class sizes must be limited to no more than 20 children for both three- and four-year-olds. | Based on the September 30 enrollment count, programs must maintain an average of 20 children per classroom in a given school. Class sizes may increase later in the school year if more eligible children apply for enrollment | ~ |
| 7. <i>Staff-child ratio</i> . At least one staff member must be present per 10 children in a classroom for three- and four-year-olds. | Programs must maintain an average staff to student ratio of 1:10. | ~ |
| 8. <i>Screening/referral requirements</i> . Programs are required to provide both screening and referral services covering at least vision, hearing, and health. Programs must offer, either directly or through active referral, at least one type of additional support service for families of participants or the participants themselves. Types of services may include parent conferences or home visits, parenting support or training, referral to social services, and information related to nutrition. | Programs must provide both screening and referral services for vision, hearing, general health, immunizations, and lead screening, and provide support services, such as parent training, parent involvement activities, and transition to kindergarten activities. | ~ |
| 9. <i>Meal requirements</i> . All participants must be offered at least one meal per day. Snacks are not counted as meals. | All students in full-day programs must be offered at least one full meal per day, in accordance with the Child and Adult Care Food Program. | ~ |
| 10. <i>Monitoring</i> . Program site visits must be used to assess adherence to state program standards. | Programs must conduct site visits each year to assess adherence to state standards. | ~ |

10 Benchmarks for High-Quality Preschool Education

2. Market Analysis

a. Customers

The targeted market for Maryland's prekindergarten program is children from economically disadvantaged backgrounds and children with educational needs. It is the LSSs' responsibility to provide access to prekindergarten services to all eligible children in their attendance area whose parents want to enroll. If there is not a prekindergarten program, or availability in a prekindergarten program, in a child's designated public elementary school, the child's LSS must arrange access to a program in another location.

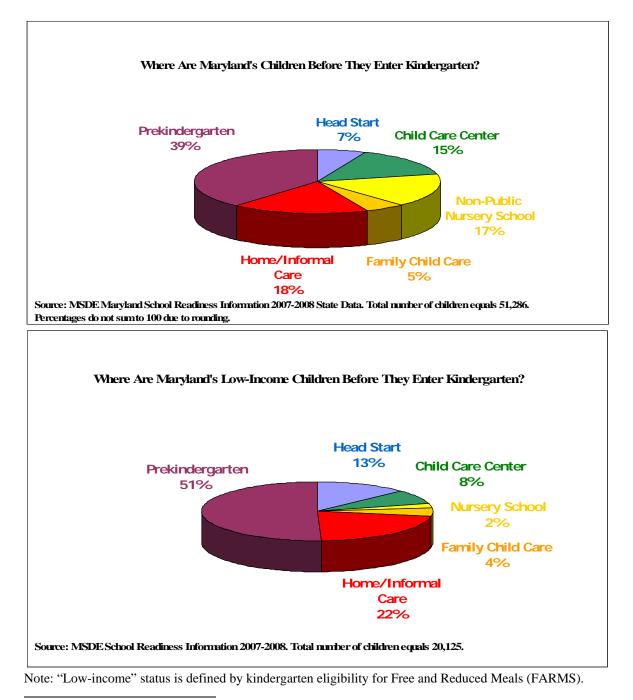
In 2007-08, 39 percent of entering kindergarteners were graduates of Maryland's prekindergarten program. Approximately 43 percent of children had previously attended center-based child care, family child care, Head Start, or a non-public nursery school program. About 18 percent of children had not experienced any early education program prior to kindergarten and at remained at home or in informal care with a relative or friend. This rate is even higher—22 percent—for low-income children who are eligible for FARMS in kindergarten. It is important to note that only a small percentage—about 6 to 7 percent—of early childhood programs in the State are accredited. In 2007, only 5 percent of low-income children receiving state child care subsidies, totaling 1,156 individuals, were in the care of accredited providers—either center-based or family child care.

Maryland's prekindergarten program provides children with a high-quality educational experience that will serve to enhance their development of fundamental school readiness skills. Research clearly indicates that children's early experiences lay the foundation for their later learning and achievement. The basic cognitive, language, social-emotional, and physical skills that children develop between birth and age five prepare them for the academic demands of formal schooling. Additionally, the program provides services to screen children for possible developmental delays and special needs, which may impede their learning. Thus, the program not only has direct effects on children's early learning and development but also increases the effectiveness of later educational investments in primary and secondary school.

In the face of such evidence, it is no surprise that local school systems are reporting an increased demand for having their four-year olds in prekindergarten. A local school superintendent testifying before the Task Force, stressed the demand among parents. "We're getting more and more concerns from our parents who call and are upset when you tell them that you take prekindergarten kids on the basis of need (...) we don't offer universal prekindergarten. They are very upset (...). In the words of these parents, 'I'm a tax paying citizen. If it's offered to anyone, it should be offered to me as well."

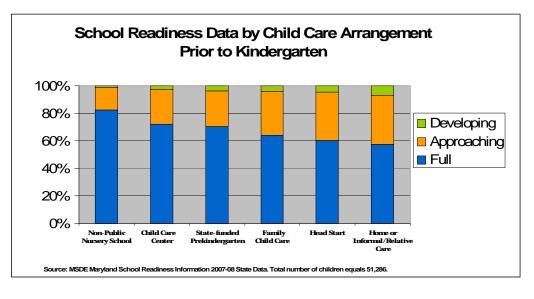
Such demands among parents are driven by economics. With the vast majority of parents (an estimated 67%) in the work force and in need of out-of-home care, parents are looking for affordable options. In recent years, there has been a considerable increase in costs of child care, which are projected to increase annually through 2011 at a rate of approximately 12% to 16%. For families who are not eligible for prekindergarten, the average full-time weekly cost of care in Maryland is \$141.93 for center-based care (\$7,380 per year) and \$130.65 for family child care

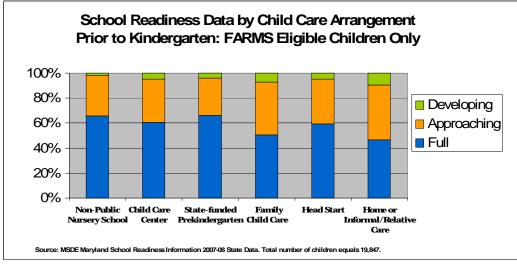
(\$6,794 per year).⁸ The cost of child care ranks in the top 4 of major household costs across all 24 counties in Maryland. About 16% to 31% of the medium family income is spent on child care (in Calvert County and Baltimore City, respectively), whereas the U. S. Department of Health and Human Services recommends that parents not spend more than 10% of their household income on child care. Such high costs have forced many middle-class parents who are not eligible for subsidized child care to not enroll their children in preschool, even when they recognize the value of early education.



⁸ Maryland Committee for Children. (2008). *Maryland Child Care Resource Network: Child Care Demographics* 2008 Maryland Report. <u>http://www.mdchildcare.org/mdcfc/pdfs/demographics.pdf</u>

According to MSDE school readiness data from 2007, about 18% of kindergarteners did not attend any type of preschool or child care program—public or private—before entering school. These children scored significantly lower on the state school readiness assessment when they entered kindergarten than their low-income peers who attended prekindergarten. Low-income children were more likely to be "fully ready" for kindergarten when they attended Maryland's prekindergarten program and non-public nursery schools, and least likely when they attended family child care or remained at home or in informal/relative care.





Families who have participated in Maryland's prekindergarten program have reported positive feedback. The program has saved families a significant amount of money that they can spend on other family needs. However, LSSs have reported that there is a significant number of families who want to enroll their children in prekindergarten, but whose household income is slightly over the 185% poverty threshold guideline. Unless these children have a demonstrated school readiness need, LSSs are not responsible for providing services and, in most cases, unless there is space available, they must turn families down.

b. Capacity

LSSs have worked to find available classroom space to accommodate all eligible 4-year-old children in their prekindergarten programs by 2007-08. The number of eligible children and total program capacity vary significantly by county. While all counties are currently meeting COMAR regulations and providing prekindergarten to all economically disadvantaged 4-year-olds who apply, finding available classroom space has been a challenge in some areas, which has led to some schools enrolling more than 20 children per classroom. Survey comments from Early Learning Coordinators to MSDE include:

- "Since we do not have pre-k in all schools many of our children may remain on a waiting list. We take the neediest first." –Harford County Public Schools
- "In certain sections of the county [meeting COMAR regulations] has caused class rosters to exceed the ideal of 20." –Wicomico County Public Schools
- "The number of children who are at risk is increasing steadily. Many applicants are slightly above the income-eligibility requirement but are in need of early intervention services." –Montgomery County Public Schools

In such cases where enrollment numbers are high and extra classroom space is limited in the public schools, relocatable classrooms have been used. Older grades and special classrooms (e.g., art and music) have been moved to the relocatables while the prekindergarten classrooms remain in the school building.

Under COMAR, LSSs must create a policy to determine the eligibility of students. Specific examples include:

- "In addition to the automatic eligibility for children from economically disadvantaged families, BCPS offers prekindergarten to children who qualify for ESOL services and for those who have an IEP that specifies direct classroom instruction in a general education prekindergarten." –Baltimore County Public Schools
- "Priority 1: Students from economically disadvantaged backgrounds/homeless. If space is available, we then take students previously enrolled in Head Start programs, previously identified through Special Education, and/or limited with English proficiency. If space still remains, we then enroll students with referrals from other agencies or students with significant health issues. If space still remains, we draw a lottery from ineligible students who wish to participate in the program. Talbot County Public Schools
- "Currently 69% of our pre-k children come from Economically Disadvantaged homes, 9% of our pre-k students meet our tiered two qualifications (ELP & Identified with Special Needs), and 16% of our pre-k children meet our tiered three qualifications of students who are at risk for school success because of family issues; 6% of our enrollment is included via a "waiver" based on available seats before school began." – Cecil County Public Schools

Meeting parental preference in also taken into account when enrolling children:

"All eligible 4 year old students, who have completed an application are enrolled and offered a placement in a pre-kindergarten classroom. Eligible parents may decline the location and will be placed on a waiting list for another "acceptable" location when an opening occurs. If an eligible application is received late we will place as soon as a space becomes available at a school the parent will accept."
Washington County Public Schools

| County | Has a Judy Center | Has a Preschool Services Grant | Number of Schools with Prekindergarten Program ^a | Total Pre-K Enrollment | Estimated Number of 5-year-olds in MD (based on kindergarten enrollment data) | Approximate % of 4-year- olds that can be served with current placements |
|------------------------------|-------------------------|---|--|------------------------------|--|--|
| Allegany | \checkmark | | 14 | 440 | 655 | 67% |
| Anne Arundel | | | 41 | 1,606 | 4,977 | 32% |
| Baltimore City | $\checkmark\checkmark$ | \checkmark | 115 | 3,642 | 5,877 | 62% |
| Baltimore County | \checkmark | | 107 | 3,604 | 7,048 | 51% |
| Calvert | \checkmark | | 12 | 365 | 1,099 | 33% |
| Caroline | \checkmark | | 5 | 298 | 419 | 71% |
| Carroll | \checkmark | | 11 | 311 | 1,931 | 16% |
| Cecil | \checkmark | | 17 | 521 | 1,095 | 48% |
| Charles | $\checkmark\checkmark$ | | 20 | 798 | 1,504 | 53% |
| Dorchester | \checkmark | | 7 | 216 | 305 | 71% |
| Frederick | \checkmark | \checkmark | 20 | 873 | 2,828 | 31% |
| Garrett | \checkmark | | 10 | 110 | 262 | 42% |
| Harford | | | 32 | 874 | 2,799 | 31% |
| Howard | \checkmark | \checkmark | 40 | 956 | 2,912 | 33% |
| Kent | \checkmark | | 4 | 119 | 147 | 81% |
| Montgomery ^a | $\checkmark\checkmark$ | | 62 | 3,046 | 8,962 | 34% |
| Prince George's ^a | \checkmark | \checkmark | 142 | 6,640 | 8,423 | 79% |
| Queen Anne's | \checkmark | | 6 | 328 | 554 | 59% |
| St. Mary's | \checkmark | | 16 | 765 | 1,192 | 64% |
| Somerset | | | 5 | 176 | 217 | 81% |
| Talbot | \checkmark | | 5 | 163 | 321 | 51% |
| Washington | \checkmark | \checkmark | 25 | 508 | 1,577 | 32% |
| Wicomico | \checkmark | | 11 | 458 | 1,074 | 43% |
| Worcester ^a | \checkmark | ✓ | 6 | 362 | 408 | 89% |
| TOTAL | 24 | 6 | 733 | 27,179 | 56,586 | 48% |

Current Capacity for Prekindergarten Across Maryland's LSSs (according to 2007-08 data)

^a Out of 857 elementary schools in Maryland.

^b Includes both elementary schools, early learning centers, and private providers with prekindergarten programs.

The constraint among local school systems to accommodate more four-year olds has been reiterated by the Task Force representative from the Maryland Association of Boards of Education (MABE) who indicated that schools have reached their limits to serve more four-year olds in school buildings. A representative from the Maryland State Child Care Association who testified before the Task Force, noted the added expense by school systems of setting up relocatables when nursery schools and child care centers have sufficient classroom space available. Thus, the Task Force recommended that any expansion of prekindergarten be done as a collaboration among all early childhood programs, public and non-public, with the commitment to uphold the same standards which have proven to be effective in the current program.

c. Competition or Collaboration

Maryland has two early education programs for low-income children: Head Start, which has an income eligibility restriction of 100% of the federal poverty level (FPL), and the state prekindergarten program, which has an income restriction of 185% of the FPL. As space permits, prekindergarten programs enroll children who demonstrate a lack of school readiness skills; Head Start programs are allowed to use 10 percent of slots for families above poverty who demonstrate a need. Both programs also serve children with disabilities or special needs who may not meet income criteria (Head Start programs must use 10 percent of enrollment slots for children with disabilities.). In addition, the MSDE provides child care subsidy vouchers to families with a household income at or below 175% of the FPL that can be used to cover the costs of child care before and after school.

As part of a Head Start collaboration, Maryland provides \$3 million in state funds and \$1 million in federal funds each year to Head Start and Early Head Start grantees, in addition to the \$78 million in Federal Head Start funding, to expand the range of services, including extended hours and summer programs, to increase the number of children who may be served, and to align with the goals of the state's curriculum. Depending on the LSS, Head Start is offered in child care centers or in the local public schools, or both. For example, in Allegany County, Allegany County Human Resources Development Commission administers half-day Head Start in six community-based child care centers, including a YMCA, and in one child care center located inside a high school. In contrast, Montgomery County Public Schools, a Head Start delegate agency that administers most of the Head Start programs in Montgomery County, offers Head Start in 27 of its elementary schools as well as four community-based sites, including two private child care centers that are prekindergarten partnership programs, one faith-based child care center, and one community college child care center. Most Head Start programs are half-day (3 hours and 15 minutes), slightly longer than the 2¹/₂ hour prekindergarten program, while select Title I schools offer full-day Head Start. The additional 45 minutes is allotted in order to administer the additional federal requirements of the Head Start performance standards (e.g., screening assessments).

Likewise, in Baltimore City, there are prekindergarten-Head Start collaborations in which prekindergarten funded children are in the same classroom as Head Start funded children, with the classroom meeting MSDE prekindergarten standards (e.g., certified teacher; curriculum). Typically combined classrooms have an equal number of students from each program—10

prekindergarten students and 10 Head Start students—so that children have the same early learning experience but with different sources of funding.

While both Head Start and Maryland's prekindergarten program share the similar goal of school readiness for low-income and at-risk children, there may be some competition between programs for those children who are eligible for both Head Start and prekindergarten. In such a case, parents have the option to enroll in whichever program they prefer, or if there is an established Head Start/prekindergarten collaboration at their site, they may receive funding for both and have full-day care.

Since Head Start is offered to both 3- and 4-year-olds, families receiving Head Start funding when their children are 3-year-olds may choose to continue attending the same program for another year. However, some parents may prefer to place their children in a prekindergarten program at their local public school where they will be attending kindergarten, rather than in a Head Start program in a child care center, to help with transitioning. Prince George's County recently experienced a decline in Head Start enrollment as it became the first LSS to use local funding to expand their prekindergarten program to full-day. From 2002 to 2006, approximately 6 to 7 percent of kindergarteners in Prince George's County were Head Start graduates, whereas in 2007-08 that number dropped to 4.5 percent. This trend may be due in part to the extension of the school day for prekindergarten, as Head Start is a half-day program in some locations and many working parents prefer to be in a program that is full-day.

To reduce competition, MCPS uses an "umbrella approach" and advertises both early childhood programs together as a "Prekindergarten-Head Start program." Both programs implement the same curriculum and instructional program and have a teacher certified in early childhood. Their prekindergarten program is modeled after Head Start, so prekindergarten students receive the same supports as Head Start children, such as home visits from family support workers, but at a slightly reduced ratio of services. Enrollments for both programs are coordinated simultaneously at the MCPS Division of Early Childhood Programs and Services central office. Once a parent applies, he or she is screened for income information and a decision is made about placement based on income eligibility. If the family's income meets federal poverty guidelines, the child is placed in Head Start. If they meet FARMS state food and nutrition guidelines, the child is placed in prekindergarten, which has more slots than Head Start. If the available spaces in Head Start are filled, an eligible child would be placed in the prekindergarten program. Because the programs are essentially the same, except for the source of funding, parents are not asked to choose a program; however, they can request a change in location if desired.

| | | Head Start ¹ | | Purchase of | f Child Care Su | ubsidy Program ² |
|------------------|------------|-------------------------------------|----------------|-----------------------|------------------------|-----------------------------|
| | | Average Annual Cost per Child | Total State | Number of Children | Average Annual Cost | |
| Jurisdiction | Enrollment | (State Grant ³) | Annual Costs | Paid Subsidies | per Child | Total Annual Costs |
| Allegany | 141 | \$762.90 | \$107,569.00 | 52 | \$2,731.91 | \$142,059.45 |
| Anne Arundel | 256 | \$611.32 | \$156,499.00 | 106 | \$3,661.02 | \$388,067.68 |
| Baltimore City | 1373 | \$967.02 | \$1,327,718.00 | 737 | \$4,026.47 | \$2,967,507.66 |
| Baltimore County | 304 | \$730.68 | \$222,128.00 | 367 | \$4,353.01 | \$1,597,552.84 |
| Calvert | 73 | \$1,051.52 | \$76,761.00 | 57 | \$3,806.07 | \$216,946.21 |
| Caroline | 82 | \$705.63 | \$57,862.00 | 23 | \$2,799.62 | \$64,391.34 |
| Carroll | 67 | \$689.73 | \$46,212.00 | 68 | \$3,813.56 | \$259,321.79 |
| Cecil | 51 | \$1,134.55 | \$57,862.00 | 52 | \$3,468.73 | \$180,374.09 |
| Charles | 203 | \$378.13 | \$76,761.00 | 57 | \$3,905.20 | \$222,596.53 |
| Dorchester | 86 | \$671.52 | \$57,751.00 | 31 | \$2,815.09 | \$87,267.70 |
| Frederick | 179 | \$568.40 | \$101,744.00 | 71 | \$3,780.24 | \$268,396.83 |
| Garrett | 105 | \$809.96 | \$85,046.00 | 12 | \$2,123.33 | \$25,480.00 |
| Harford | 61 | \$948.56 | \$57,862.00 | 101 | \$4,195.52 | \$423,748.00 |
| Howard | 106 | \$967.18 | \$102,521.00 | 76 | \$5,395.18 | \$410,033.78 |
| Kent | 6 | \$9,625.17 | \$57,751.00 | 14 | \$3,050.28 | \$42,703.96 |
| Montgomery | 584 | \$430.89 | \$251,641.00 | 177 | \$5,214.48 | \$922,963.73 |
| Prince George's | 414 | \$817.94 | \$338,628.00 | 420 | \$4,236.94 | \$1,779,514.75 |
| Queen Anne's | 32 | \$1,804.72 | \$57,751.00 | 19 | \$3,037.27 | \$57,708.17 |
| St. Mary's | 86 | \$671.52 | \$57,751.00 | 42 | \$2,209.15 | \$92,784.38 |
| Somerset | 66 | \$1,163.05 | \$76,761.00 | 37 | \$2,224.54 | \$82,307.81 |
| Talbot | 42 | \$1,375.02 | \$57,751.00 | 23 | \$3,979.42 | \$91,526.63 |
| Washington | 177 | \$842.49 | \$149,121.00 | 102 | \$3,455.21 | \$352,431.17 |
| Wicomico | 158 | \$365.51 | \$57,751.00 | 73 | \$3,010.31 | \$219,752.52 |
| Worcester | 105 | \$550.01 | \$57,751.00 | 23 | \$2,825.79 | \$64,993.24 |
| Total State | 4,757 | \$777.16 | \$3,696,952.00 | 2,740 | \$4,000.16 | \$10,960,430.26 |

State Expenditures for Four-Year-Old Children in Head Start and Purchase of Child Care Subsidy Program

¹ Based on Head Start four-year-old enrollment for FY08. ² Based on March 2008 state subsidy data.

³ The purpose of the Head Start State Supplemental Grants is to supplement Head Start activities to improve school readiness, which is achieved through quality improvements and extended day/year services. Total Annual State Cost is the Head Start State Supplemental Grant allocation which includes \$3,696,952 for Head Start and \$303,048 for Early Head Start is State funds. The \$4 million includes \$3 million in State funds and \$1 million from the federal Child Care and Development Grant. Three grantees have authority over several jurisdictions. For the purpose of this chart, the allocations of multi-jurisdiction grantees have been equally divided per each jurisdiction under their authority. As Early Head Start serves children birth to three, those allocations are not displayed.

d. Competitive Advantages and Disadvantages

One of the advantages to competition among programs is that parents have a choice as to which program they would like to enroll their children. Head Start is a two-generational program that provides services to parents as well, such as mental health referrals, career counseling, and home visits, and requires a specific number of parent involvement hours in the center. Many parents work as teacher aides as well as classroom volunteers. The prekindergarten program emphasizes parent involvement, but is designed as an educational program for children and not specifically as a two-generational program. Some parents may be interested in the services Head Start has to offer, while other parents may not want to commit to participation in the program, due to work and school schedules. As the locations, type of setting (public school, child care center), and program hours can vary, parents may choose what best fits their needs. As prekindergarten is expanded and delivered in diverse settings, including non-public school settings and family child care, parents will have further options when it comes to choosing a program for their children.

A few options to address the concerns regarding competition include:

- Using \$3 million in state aid plus local funding to extend Head Start programs to full-day and serve fewer children, while restricting the number of families who are receiving both Head Start and prekindergarten funding.
- Increasing the number of collaborations with Head Start programs to combine funding sources, so that eligible children are funded with Head Start dollars for half the day and prekindergarten dollars for the other half of the day and remain in the same site with the same teacher throughout the day.

Ten percent of Head Start dollars are designated for Early Head Start programs serving lowincome families with infants and toddlers, and pregnant women. However, as a greater number of low-income children enroll in prekindergarten over Head Start, a larger percentage of Head Start funding can be spent to increase the number of children served in Early Head Start.

Parental needs also determine the choice regarding child care. The state offers child care vouchers for families below 179% of the FPG which can be redeemed at any licensed child care facility or family child care home. Low income families who qualify for vouchers might not undergo the time consuming eligibility determination if a fully funded prekindergarten or Head Start program is available. In an effort to streamline the publicly funded early care and education programs, MSDE has established a mechanism whereby families who might be eligible for both Head Start and child care subsidy would work through Head Start's eligibility worker who, in turn, coordinates the child care subsidy eligibility with the local DSS offices. When fully operational such collaboration will avoid redundancy, reduce cost for child care subsidy, and benefit children by providing access to quality programs. A similar coordination between local school systems or qualified vendors and local DSS offices would stretch child care subsidy funds, especially at child care programs which have a prekindergarten block, as designed under Preschool Services Grants.

3. Market Strategy

Maryland's prekindergarten program is being advertised to the community at both the state and local level. MSDE's Division of Early Childhood Development has a link on their website for parents containing information on Maryland's prekindergarten program, including a directory of program locations in each county and frequently asked questions. LSSs are also advertising the program on their own websites. In addition, MSDE has created a brochure to serve as a parent's guide to Maryland's public prekindergarten program. LSSs were provided these marketing resources to promote the program in their jurisdictions. MSDE requires that LSSs either use the MSDE brochure for distribution or demonstrate that they have created their own brochure. Such brochures and flyers are being posted in public locations; for example, Montgomery County recently began a distributing and posting flyers in Giant supermarkets, local hair salons, and other frequented community sites.

These approaches differ from other early childhood services. Head Start grantees often use family support staff to recruit low-income families through local social services offices. The Purchase of Child Care Subsidy Program (POC) does not do formal advertising or recruiting. Information is displayed on the MSDE Office of Child Care website, and local service agencies that assist low-income families often inform parents of their eligibility and how to apply for child care vouchers. When parents seek enrollment in early education services, local schools/centers also explain to parents what options they have depending on their eligibility.

4. Management

Maryland's prekindergarten program can be implemented using five different models.

- > *Prekindergarten in public schools*, available at all counties.
- Prekindergarten at a qualified vendor. Example: Prince George's County Public Schools partnered with Greenbelt Children's Center under a Judith P. Hoyer Early Care and Enhancement Grant. PGCPS hired a prekindergarten teacher MSDE certified in early childhood education and placed her in Greenbelt Children's Center to teach a full-day prekindergarten class.
- Prekindergarten operated by a qualified vendor. Example: The Early Learning Child Care Center in Washington County operates a full-day prekindergarten program following the prekindergarten curriculum and standards (e.g., state certified teacher) of Washington County Public Schools. This difference from the example above is that the teacher was hired by the child care center and not hired and placed by the LSS to start the program.
- Prekindergarten at a Head Start center. Example: Montgomery County Public Schools has partnered with a Head Start program at Colesville Children's Center. Eligible children attend the center for a full day—half funded by Head Start and half by state and local prekindergarten dollars—with wrap-around child care at the site. An MSDEcertified teacher was placed in a prekindergarten/Head Start classroom and implements the MCPS prekindergarten curriculum.
- Family Child Care Network. The Maryland State Family Child Care Association (MSFCCA) proposes the following plan to incorporate family child care into Maryland's Preschool for All program. Networks of 15-20 family child care providers and 1-3 child care centers that are in close proximity to each other will be created and overseen by a non-profit agency, which will provide oversight, training, technical assistance, substitute pools, and evaluations. Providers who participate in the program will offer prekindergarten services, as well as Head Start and Early Head Start, to children in their community. Each provider should have at least three age-eligible children to participate in the program. The network will act as a support system for providers enabling them to share children within their network in order to meet standards (i.e., one provider can take all the preschoolers for 2 1/2 hours to implement the prekindergarten curriculum, while a neighboring provider takes all the infants, toddlers, and three-year-olds). NAFCC accreditation and approved prekindergarten curriculum would be required; however, teachers would only be required to have a Child Development Associate degree to enter the program, with the expectation of continuing education training and coursework towards a higher degree.

The first four models have been implemented in various sites across the state as prekindergarten has expanded under the Bridge to Excellence Act. The fifth model of the Family Child Care Network was recently proposed by the MSFCCA to MSDE. Providing prekindergarten in diverse settings is beneficial to both families as well as to community-based child care providers.

Parents appreciate having a choice in their early education options to fit their children's needs and personality, as well as their work schedules and life demands. When families have more than

one child, they often want their children to be in the same location—either in a child care center with younger siblings, or an elementary school with older siblings. Some parents prefer the small group setting and extended hours of a family child care program, while other parents favor a half-day nursery school program to slowly transition their children to school.

If prekindergarten is only offered in the local public schools, non-public providers will loose a significant number of their students and their funding, as they subsist on the tuition of preschoolers. Given the current capacity restrictions and overcrowding within the public schools, it is necessary to use non-public school settings to accommodate a future increase in enrollment. Businesses can financially benefit from the collaboration, the State can save money by using existing facilities, and more children can be included in the program.

In order to recruit and retain state certified teachers in prekindergarten programs across diverse, non-public school settings and across LSSs, salaries comparable to public school teachers must be offered. A new salary schedule has been proposed for teachers participating in the *Preschool for All* program. The base salaries for teachers with a standard professional certificate have been averaged across LSSs to create a base salary to be used for prekindergarten teachers in non-public school settings. Programs will be required to pay their teachers the base salary or higher, based on experience and education, but may supplement the salary if lower than that of the LSS.

| | Idard | | | |
|---|-----------|--|--|--|
| Average Step 1 Star Professional Teacher | | | | |
| Across LSSs (2008-09) | | | | |
| | 640,697 | | | |
| 0, | 543,452 | | | |
| | 541,128 | | | |
| • | 542,000 | | | |
| | 544,600 | | | |
| - | \$40,500* | | | |
| | 540,400 | | | |
| | 641,674 | | | |
| | 42,245 | | | |
| Dorchester \$ | 640,640 | | | |
| Frederick \$ | 640,706 | | | |
| Garrett \$ | 642,043 | | | |
| Harford \$ | 641,171 | | | |
| Howard \$ | 642,407 | | | |
| Kent \$ | 641,242 | | | |
| Montgomery \$ | 546,410 | | | |
| Prince George's \$ | 543,481* | | | |
| Queen Anne's \$ | 641,771 | | | |
| | 643,240 | | | |
| | 641,300 | | | |
| | 642,400 | | | |
| - | 641,962* | | | |
| | 542,140 | | | |
| Worcester \$ | 540,390 | | | |
| Average \$ | 642,000 | | | |

* Based on 2007-08.

5. Financial

a. Sources and Uses

There are currently two funding streams that support Maryland's prekindergarten programs: State aid under the provisions of Bridge to Excellence, which serves approximately 99 percent of all prekindergarteners, and a state grant program named Preschool Services Grant which funds six (pilot) sites.

As part of the state aid, MSDE provides funding directly to local education agencies (LEAs). State funding is typically used to cover the costs of teachers' salaries, benefits, and the classroom materials, and is matched or supplemented by local funding to cover additional costs, such as transportation, facility costs, and extended hours.

As part of the state grant program, a non-public community-based provider has independently applied for and received a Preschool Services grant from MSDE. The funding is given directly to the provider and not filtered through the LSS, although the provider and the LSS establish programmatic partnership. To qualify for the grant, providers are required to demonstrate how they can finance the program and maintain the 10 quality standards recommended by the Task Force, while offering parents at least a 20% discount on tuition fees. Examples of program costs and parent tuition fees for each of the previously discussed models are below.

Classroom of Source Per Student 20 Students \$3,580.67 Actual weekly tuition \$179.03 \$7,519.40 Actual annual tuition (42 weeks) \$150.388.00 40% discount to parents (per week) -\$1,432.27 -\$71.61 40% discount to parents (across year) -\$3,007.76 -\$60,155.20 Discounted weekly tuition \$107.42 \$2,148.40 Discounted annual tuition \$4,511.64 \$90,232.80 MSDE grant to cover discount plus teacher's salary \$5,250.00 \$105,000.00

Prekindergarten at a Qualified Vendor (Preschool Services Grant)

Example: Greenbelt Children's Center in partnership with Prince George's County Public Schools Full-day prekindergarten program (6 ¹/₂ hours with before- and after-care)

Prekindergarten Operated by a Qualified Vendor (Preschool Services Grant) Example: The Young School in partnership with Howard County Public Schools Half-day prekindergarten program (3 hours) with optional before- and after-care

| Source | Per Student | Classroom of 20 Students |
|---|-------------|--------------------------|
| Actual weekly tuition for prekindergarten | \$105.00 | \$2,100.00 |
| Actual annual tuition | \$4,410.00 | \$88,200.00 |
| 20% discount to parents (per week) | -\$21.00 | -\$420.00 |
| 20% discount to parents (across year) | -\$882.00 | -\$17,640.00 |
| Discounted weekly tuition | \$84.00 | \$1,680.00 |
| Discounted annual tuition | \$3,528.00 | \$70,560.00 |
| MSDE grant to cover discount, | | |
| registration, supply fees plus teacher's | | |
| salary | \$5,250.00 | \$105,000.00 |

Note: The families served through this grant do not meet the income eligibility requirements for the public school prekindergarten program. The Young School is working with the Howard County Early Childhood Office to recruit families who are denied enrollment but whose incomes are just above the income guidelines.

Prekindergarten at a Head Start Center

Example: Children's Center Group in partnership with Frederick County Public Schools Half-day prekindergarten (3 ½ hours) added to half-day Head Start program (3 ½ hours) for full-day program (8:30am-3:30pm). Before- and after-care paid for by parent at a charge is \$4.90 per hour.

| Source | Per Student | Classroom of 20 Students |
|---|-------------------------------|-------------------------------|
| Federal and State Head Start funding | Free to parents and center | Free to parents and center |
| MSDE grant to cover costs for prekindergarten: teacher's salary, benefits, materials | \$4,991.80 | \$99,836.00 |

b. Preschool for All – Cost Calculations for Prekindergarten at Qualified Vendors

The Task Force recommended the establishment of a universal preschool program in Maryland, called *Preschool for All*. This program would be supplementary to the existing prekindergarten mandate under Bridge to Excellence. Based on the Task Force recommendation, MSDE would administer the program, including the development of the budget, design of the infrastructure, and the promulgation of policies and procedures. MSDE would also be charged with establishing standards of operation and accountability guidelines. In addition, it was charged with outlining the costs for expanding the program as part of the business plan.

The cost per child calculations below take the following assumptions:

- Programs are qualified vendors (i.e., state or nationally accredited);
- Programs meet the State's prekindergarten regulations, including assurances to comply with all Federal and state laws governing child care and education;
- Programs keep a maintenance of effort and will not supplant state funds;
- Programs undergo a competitive review and selection process;
- Both state and local funds will support the *Preschool for All* prekindergarten program.

Cost per Child of Prekindergarten at Accredited Child Care Centers

The costs for prekindergarten operation at accredited child care centers will consist of two components:

- Base costs (public funds for *Preschool for All* prekindergarten block half-day or full-day);
- Enhancement costs (public funds to meet the *Preschool for All* prekindergarten standards⁹)

The <u>base costs</u> are pegged to the program's annual tuition and the <u>enhancement costs</u> are pegged to the program's maintenance of effort, i.e., current teachers' salaries and benefits, curriculum implementation, and costs for screening and referral. By anchoring the calculations to the current cost items of each program, MSDE will be able to determine, using a software program, the exact costs for funding each *Preschool for All* applicant. The methodologies outlined below serve as an example.

Methodology for Half-day Prekindergarten

Assuming an accredited child care center, eligible to provide a half-day prekindergarten block, or 2.5 hours per day, 5 days a week and 180 days a year, the calculation regarding the costs are based on the following:

Step 1:

At an annual tuition of \$8,600¹⁰ for full-time care for a four-year old preschooler, the operator of the program, serving 20 four-year olds, can expect to receive \$172,000 at full capacity. The typical full-time care at a child care center which is open from 7:00 a.m. to 6:00 p.m. is 10 hours per day. Assuming a full-time care rate of 2,080 hours per year, the 450 hours of the prekindergarten represent 22% of the care. Since the prekindergarten block is publicly funded¹¹, the parent tuition discount of 22% reduces the cost of care for the parent to \$6,708, or a total of \$134,160 for 20 families. The public fund portion is, therefore, the balance of the gross tuition income of \$172,000 and the discounted tuition of \$134,160. The balance of \$37,840 represents the public fund portion (base costs) in net terms¹², or \$1,892 per child.

Step 2:

The base cost for prekindergarten is \$1,892 per child. Since *Preschool for All* programs include a number of quality standards which might not be included in the annual tuition costs at the center,

⁹ *Preschool for All* standards mirror the state's prekindergarten regulations

¹⁰ Average costs of care at a center in 2008

¹¹ For families at or below 300% of the Federal Poverty Guidelines

¹² The "net" refers to the basic operational costs of the program without any costs associated to meet the quality benchmarks.

| Required quality | Accredited child | Preschool for All | Difference |
|----------------------------------|------------------------|------------------------|------------|
| standard | care center | operation | |
| | operation | - | |
| Curriculum standard | \$0 | \$1,500 | \$1,500 |
| Teacher standard | \$12,000 ¹³ | \$23,000 ¹⁴ | \$11,000 |
| Fringe and Benefits | \$3,000 | \$5,750 | \$2,750 |
| at 25% | | | |
| Asst. teacher | \$18,000 | \$18,000 | \$0 |
| standard | | | |
| Teacher | \$600 | 0^{15} | (\$600) |
| recertification | | | |
| Maximum class size | 20 | 20 | \$0 |
| Staff-Child Ratio | 1:10 | 1:10 | \$0 |
| Screening/referral ¹⁶ | \$0 | \$1,000 | \$1,000 |
| Meal requirement | CACFP | CACFP | \$0 |
| Monitoring | \$0 | \$600 | \$600 |
| TOTAL | \$33,600 | \$49,850 | \$16,250 |
| per classroom | | | |
| (20 students) | | | |
| TOTAL per child | \$1,680 | \$2,493 | \$813 |

an additional quality enhancement cost would have to be added to the base cost per child. The table below provides cost information for calculating the enhancement costs:

The enhancement fee per child is \$813 per year. Thus, the total cost for operating a half-day *Preschool for All* prekindergarten program, including the base and the enhancement costs, is \$2,705.

Step 3:

The existing funding for prekindergarten, operated by the local boards of education, includes local education funds. The proportion of state and local funds under *Preschool for All* works with the assumption that the local share is based on wealth equalization, therefore granting low wealth jurisdictions a higher state share and high wealth jurisdictions a lower state share. For the purpose of example, the local share is 30% of the total costs¹⁷. The local jurisdiction of the program would match 30% of the base and enhancement costs of \$2,705, or \$813 per child, thereby reducing the state share to \$1,893 per child.

Methodology for Full-day Prekindergarten

Assuming an accredited child care center, eligible to provide a full-day prekindergarten block, or 6.5 hours per day, 5 days a week, and 180 days a year, the calculation regarding the costs for each party breaks are based on the following:

¹³ Fifty percent (part time) of \$24,000 average wages for child care teacher

¹⁴ Fifty percent (part-time) of \$46,000 average first year salary for preschool teacher in public schools

¹⁵ Teacher receives CPD credits from MSDE

¹⁶ Early intervention services as a result of referrals are provided by other agencies

¹⁷ In the current prekindergarten program the local share is approximately 50% statewide

Step 1:

At an annual tuition of $\$8,600^{18}$ for full-time care for a four-year old preschooler, the operator of the program, serving 20 four-year olds, can expect to receive \$172,000 at full capacity. The typical full-time care at a child care center that is open from 7:00 a.m. to 6:00 p.m. is 10 hours per day. Assuming a full-time care rate of 2,080 hours per year, the 1,170 hours of the prekindergarten represent 57% of the care. Since the prekindergarten block is publicly funded, the parent tuition discount of 57% reduces the cost of care for the parent to \$4,902, or a total of \$98,040 for 20 families. The public fund portion is, therefore, the balance of the gross tuition income of \$172,000 and the discounted tuition of \$98,040. The balance of \$73,960 represents the public fund portion (base cost) in net terms¹⁹, or \$3,698 per child.

Step 2:

The base cost for prekindergarten is \$3,698 per child. Since *Preschool for All* programs include a number of quality benchmarks which might not be included in the annual tuition costs at the center, an additional quality enhancement costs would have to be added to the base cost per child. The table below provides cost information for calculating the enhancement costs:

| Required quality | Accredited child care | Preschool for All | Difference |
|----------------------------------|-----------------------|-------------------|------------|
| standard | center operation | operation | |
| Curriculum standard | \$0 | \$1,500 | \$1,500 |
| Teacher standard | $23,000^{20}$ | $45,000^{21}$ | \$22,000 |
| Fringe and benefits | \$8,050 | \$15,750 | \$7,700 |
| 35% | | | |
| Asst. teacher | \$18,000 | \$18,000 | \$0 |
| standard | | | |
| Teacher | \$600 | 0^{22} | (\$600) |
| recertification | | | |
| Maximum class size | 20 | 20 | \$0 |
| Staff-Child Ratio | 1:10 | 1:10 | \$0 |
| Screening/referral ²³ | \$0 | \$1,000 | \$1,000 |
| Meal requirement | CACFP | CACFP | \$0 |
| Monitoring | \$0 | \$600 | \$600 |
| TOTAL | \$49,650 | \$81,850 | \$32,200 |
| per classroom | | | |
| (20 students) | | | |
| TOTAL per child | \$2,483 | \$4,093 | \$1,610 |

The enhancement fee per child is \$1,610 per year. Thus, the total cost for operating a full-day *Preschool for All* prekindergarten program, including the base and the enhancement costs, is \$5,308.

¹⁸ This amount serves as an example only and is \$1,400 above the average cost of care of 2-5 year olds care at child care centers (Source: MCC, 2007)

¹⁹ The "net" refers to the basic operational costs of the program without any costs associated to meet the quality benchmarks.

²⁰ Average wages for child care teacher

²¹ Average first year salary for preschool teacher in public schools

²² Teacher receives CPD credits from MSDE

²³ Early intervention services as a result of referrals are provided by other agencies

Step 3:

The existing funding for prekindergarten, operated by the local boards of education, includes local education funds. The local local share would average 30% of the total costs. Statewide, local jurisdiction would match 30% of the base and enhancement costs of \$5,308, or \$1,592 per child, thereby reducing the state share to \$3,716 per child.

Cost per Child of Prekindergarten at Nursery Schools

MSDE has oversight of nursery schools. Programs serving 2-, 3-, and 4-year olds are being monitored by the Division of Early Childhood Development and programs serving children, K-12, are being monitored by the Division of Certification and Accreditation.

The regulatory requirement for an early childhood program to call itself "nursery school" defines teacher qualifications (i.e., bachelor's degree) and curriculum (non-specified) in COMAR 13A.14.13. When meeting the regulatory requirements, MSDE issues a Certificate of Approval, which must be posted at a public place at the facility. Since July 2007, nursery schools are also required to obtain, as a "floor," a child care license in order to assure that all programs overseen by MSDE meet the same health and safety standards when caring for young children. The vast majority of nursery schools already possess child care center licenses.

Nursery schools need to obtain national or state accreditation in order to be eligible for participating in the *Preschool for All* program.

Methodology for Nursery Programs

The methodology regarding the private tuition costs typically differs from the tuition costs at child care facilities in the way preschool costs and the costs for extended child care are being charged. In the *Preschool for All* model, nursery schools would retain the "preschool block," either half-day (2.5 hours) or full-day (6.5 hours) and be eligible to receive state and local funds as it was calculated for child care center facilities. They would be required to meet the same prekindergarten quality standards, including teacher and specified curriculum requirements. For a half-day program, defined as 2.5 hours, 5 days a week and 180 days a year, the state share would be \$1,893 per child and the local share \$812. For a full-day program, defined as 6.5 hours, 5 days a week and 180 days a year, the state share would be \$3,716 and the local share \$1,592 per child. Nursery schools that follow the pedagogical approach of multi-age settings would be permitted to include all age groups into the *Preschool for All* program (e.g., Montessori schools).

Nursery programs which are operated by bona fide church organizations and exempted from state regulation must obtain a child care center license and, then, have the option to be eligible for *Preschool for All* funds by obtaining state or national accreditation. However, religion-based curricula, including learning environments, do not meet the *Preschool for All* curriculum standard. This provision will also satisfy the constitutional mandate of separation of church and state.

Cost per Child of Prekindergarten at Head Start Programs

Head Start programs for 3- and 4- year olds, operated by local operators, such as a non-profit organization or a local school system, follows Federal performance standards which must be met in order to receive Federal Head Start funds. The state requires for Head Start programs to obtain a child care center license to assure that all early childhood programs in Maryland meet the same health and safety standards when caring for young children.

Methodology for Head Start programs

Since the Federal Head Start performance standards incorporate all quality standards with the exception of the teacher standard, any Head Start program eligible for *Preschool for All* would receive state and local funds to cover the additional costs earmarked for a state certified teacher. The costs would be calculated as the base costs of \$3,698 for full-day prekindergarten plus the enhancement costs for providing full-day prekindergarten at a Head Start classroom²⁴:

| Required quality | Accredited child care | Preschool for All | Difference |
|---------------------|-----------------------|-------------------|------------|
| standard | center operation | operation | |
| Teacher standard | $$23,000^{25}$ | $$45,000^{26}$ | \$22,000 |
| Fringe and benefits | \$8,050 | \$15,750 | \$7,700 |
| at 35% | | | |
| Teacher benefit | \$1,000 | \$2,500 | \$1,500 |
| Asst. teacher | \$18,000 | \$18,000 | \$0 |
| standard | | | |
| Teacher | \$600 | 0^{27} | (\$600) |
| recertification | | | |
| TOTAL per | \$50,650 | \$81,250 | \$30,600 |
| classroom | | | |
| TOTAL per child | \$2,533 | \$4,063 | \$1,530 |

The enhancement fee for Head Start is \$1,530. Thus the total cost for operating a full-day *Preschool for All* prekindergarten classroom, including base and enhancement costs at Head Start programs is \$5,228. In terms of state and local share, applying the 30% local share, the costs per child would be \$1,568 local share and \$3,660 state share.

²⁴ The rationale for calculating full-day prekindergarten is based on the need for a more intensive program for at-risk children.

²⁵ Average wages for child care teacher

²⁶ Average first year salary for preschool teacher in public schools

²⁷ Teacher receives CPD credits from MSDE

Cost per Child of Prekindergarten at Family Child Care Networks

The Task Force included in is proposed *Preschool for All* delivery system a network of family child care providers which are licensed with the state. These networks would consist of a group of providers who provide care within close proximity. Each of the providers would have to meet the following standards:

- Hold a current family child care license in good standing;
- Hold national accreditation from the National Association of Family Child Care;
- Have a Child Development Associate (CDA) or an Associate Degree in early childhood education; and
- Be enrolled in the Maryland Child Care Credentialing Program at level 4 Plus.

In addition, providers would have to serve at least three four-year olds and implement a specifically designed curriculum for family child care providers. The network would be operated by a fiscal agent (e.g., not-for-profit organization) and would be accountable for maintaining the standards. It would also staff the network with a qualified early childhood mentor whose responsibility would be overseeing the implementation of the curriculum and to provide screening and referral services.

The cost per child calculation would be the same as the one established for child care centers in terms of half-day and full-day prekindergarten services (see above). Thus, for half-day services, a total of \$2,705 (state and local shares) and for full-day services a total of \$5,308 (state and local shares.)

| | Prek at Child Care | Prek at NurserySchool | Prek at Head Start | Prek at Family Child Care |
|-----------------------------|--|----------------------------|----------------------------|---------------------------------|
| Half-Day | \$2,705 | \$2,705 | N/A | \$2,705 |
| Full-Day | \$5,308 | \$5,308 | \$5,228 | \$5,308 |
| B/A Care Tuition (HD) | \$6,708 ²⁸ (22% reduction) | \$6,708 (22% reduction) | \$6,708 (22% reduction) | N/A |
| B/A Care Tuition (FD) | \$4,902 (57% reduction) | \$4,902 (57% reduction) | \$4,902 (57% reduction) | N/A |

²⁸ Based on annual tuition of \$8,600

c. Preschool for All - Operation of Prekindergarten

Currently, MSDE provides oversight of the prekindergarten program under Bridge to Excellence. Starting in school year 2007-08, it has established a data management and monitoring plan to assure that eligible four-year olds have access to prekindergarten. The operation of prekindergarten under Bridge to Excellence remains with the local boards of education. MSDE would assume the oversight in terms of accountability and operations for the *Preschool for All* program.

Coordination between Bridge to Excellence (BTE) and Preschool for All

Since local boards of education are required to comply with the prekindergarten provision of BTE, the additional prekindergarten classrooms through *Preschool for All* serve two purposes:

- Expand access to high quality prekindergarten;
- Provide relief for local boards of education to meet the increasing demand in high quality prekindergarten.

The case for expanding access to high quality prekindergarten has been made by the Task Force on Universal Preschool Education in its report submitted to the Governor in December 2007. Less well known is the tangential benefit of expanding the number of prekindergarten classrooms by meeting the ever increasing demands by families of four- year olds to access the program.

Local school systems have not only provided access for all four-year olds from "economically disadvantaged backgrounds," but also to those four-year olds from groups with demonstrated school readiness needs, such as English Language Learners or children with special educational needs. The state's prekindergarten regulations (COMAR 13A.06.02) allow for the enrollment of four-year olds with educational needs if additional spaces are available and the access for the eligible population has been met. In fact, in 2007-08 almost 40% of all enrolled prekindergarteners came into the program with educational needs while 60% of the enrolled four-year olds were eligible under BTE.

As the *Preschool for All* program is being implemented, it is crucial that the approved grant applications not only meet the grant requirements but also meet an established need in each county to address the needs of the population that is not eligible but has demonstrated needs for prekindergarten services. A well-coordinated effort between local school system programs and the non-public *Preschool for All* programs in each jurisdiction in terms of enrollment and program support will enhance the chances of success for both programs, relieve the burgeoning demand, and improve the chances of improved learning opportunities for young children

MSDE Oversight:

The oversight of the *Preschool for All* program would be with MSDE. The responsibilities include:

- Budgeting
- Grants management
- Monitoring and accountability

<u>Budgeting:</u> Each fiscal year, MSDE would request and receive a restricted fund allocation for the *Preschool for All* program, i.e., these funds could only be spent on prekindergarten services. A formula, based on the same factors which were applied to the now defunct Extended Elementary Education Program (EEEP), would be used to determine the allocations for each jurisdiction. The EEEP was a restricted fund with a total of \$19,262,300 with dedicated allocations to the 24 local school systems for the purpose of operating prekindergarten. In FY08, in accordance with the Bridge to Excellence in Public Schools Act (BTE), the EEEP funds were incorporated in the Compensation Fund. MSDE would be using the same restricted fund formula and apply it to the *Preschool for All* program, thereby establishing fair and equitable allocations for the 24 jurisdictions.

Depending on the availability of funds, especially during the first years of implementation, the Governor may limit eligibility of access to the *Preschool for All* program primarily to the lower income groups, such as families whose income is at or below 300% above Federal Poverty Guidelines (FPG). In fact, expanding access to families at 300% above FPG will address the needs of low income families for whom access to subsidized programs is not available and regular tuition costs for child care or nursery schools are not affordable. The built-in discount in tuition is meant to reduce the costs for quality early childhood education, i.e., the public funds assure that the half-day or full-day prekindergarten portion are subsidized for low income families.

Grants Management: MSDE would develop a grant application process to be issued to all 24 jurisdictions, soliciting proposals on the operation of prekindergarten programs. Aside from local school systems, accredited child care centers, nursery schools, Head Start, and family child care networks would be eligible. Each applicant would have to complete the application for either half-day or full-day prekindergarten, including a budget which determines the base costs and the enhancement costs based on the applicant's tuition or on the pre-established costs as described above. For instance, an eligible nursery school or child care center's base costs would be pegged to its annual tuition for care of 4-year old preschoolers and to the current operational costs as calculated for child care centers above. The Preschool for All operational costs would remain constant. In addition to the budget calculation, the applicants would have to develop a plan to meet the required quality standards, including the recruitment of state certified teachers. Also, applicants must certify to comply with the Federal and state laws governing early education, such as the Federal Individual Disabilities Education Act (IDEA) or Federal civil rights laws. For the purpose of county-wide coordination, all local applications would be reviewed and approved by a local review panel. Such a review also ensures that the proposals meet the particular needs of the county and have identified the local resources to match the state contribution. The panel could be a local early childhood interagency council, the local board of education, or the county council. The panel would not be responsible for oversight or accountability. However, it could reserve the option to function in an advisory capacity to the respective applicants. The total number of applicants per county would be determined by the preestablished fund allocation. For instance, if a county's allocation is \$500,000, the panel would select the best applicants from a pool and submit those applications to meet the fund allocations. Each jurisdiction has the option to waive its applications for part or all of the Preschool for All fund allocation. In such cases, MSDE will redistribute the unspent Preschool for All funds to the other jurisdictions.

<u>Monitoring and accountability:</u> MSDE would be responsible for providing ongoing monitoring of the *Preschool for All* program. In addition, to the existing monitoring of the prekindergarten requirement under BTE, MSDE would review, approve, and monitor the implementation of the *Preschool for All* grants. The monitoring would require compliance with prekindergarten regulations and the *Preschool for All* quality benchmarks. MSDE would also conduct a longitudinal study on the social, linguistic, and cognitive outcomes of children exiting the *Preschool for All* program.

| J | J | | 0 , |
|--------------------------|------------|----------------|---------------|
| Eligibility | Enrollment | Cost per child | Total Costs |
| Present | 27,337 | | BTE |
| 275% of FPL | + 2,770 | | +\$11,530,103 |
| Half-Day | 1,219 | \$2,705 | \$3,297,395 |
| Full-Day | 1,551 | \$5,308 | \$8,232,708 |
| 300% of FPL | + 5,306 | | +\$20,428,132 |
| Half-Day | 2,972 | \$2,705 | \$8,039,260 |
| Full-Day | 2,334 | \$5,308 | \$12,388,872 |
| 80% of All ²⁹ | +10,188 | | +\$39,227,789 |
| Half-Day | 5,705 | \$2,705 | \$15,432,025 |
| Full-Day | 4,483 | \$5,308 | \$23,795,764 |
| 100% of All | +11,361 | | +43,743,902 |
| Half-Day | 6,362 | \$2,705 | \$17,209,210 |
| Full-Day | 4,999 | \$5,308 | \$26,534,692 |

Estimated Costs for Projected Enrollment under Various Eligibility Criteria

Note: In FY08 dollars. Assume same breakout of half-day vs. full-day programs. The per child costs include the state and local shares.

The total estimated costs, using current dollar figures, would amount to \$114,929,926. Based on the 30/70 split of local and state shares, the state investment would \$80,450,948 and the local share would be \$34,478,978. The estimated additional costs by bringing the eligibility up to 300% of the FPG would be \$31,958,226. The estimated state share would be \$22,370,758 and the local share \$9,587,468.

²⁹ "All" defined as the total number of kindergarten students enrolled in the current school year

Attachment A

Preschool for All

Frequently Asked Questions

What is prekindergarten?

In Maryland, prekindergarten is defined as an early education program for four-year old children that is sponsored by the local boards of education. The prekindergarten classrooms are typically located in an elementary school and operate for 2.5 hours (half-day) or 6.5 hours (full-day) and for the duration of the school year.

How is prekindergarten being operated?

Prekindergarten requires a state certified teacher in early childhood education and an assistant who holds, at a minimum, a high school degree. It must implement the local school system curriculum for prekindergarten. Class size must be, on average, 20 children per class, with a ratio of 1 adult to 10 children.

Who is eligible for prekindergarten?

All four-year olds whose fourth birthday is on or before Sept. 1 of the year of enrollment and who come from an "economically disadvantaged background."

How is "economically disadvantaged background" being defined?

Any child whose family income is at or below 185 percent of Federal Poverty Guidelines. This means that a family of three is eligible if their annual income is at or below \$32,560.

Are local school systems enrolling children who are not eligible?

Yes, local school systems may enroll children whose families' incomes are above the threshold if additional prekindergarten spaces are available. In many cases, local school systems enroll children who have specific educational needs.

What is the statutory authority for prekindergarten?

The Bridge to Excellence in Public Schools Act (2002) required all local school systems to provide prekindergarten to all four-year old children from "economically disadvantaged backgrounds" by school year 2007-08. The provision of the statute is considered a mandate to provide access to prekindergarten. It is not a mandate that all four-year olds from "economically disadvantaged backgrounds" must attend prekindergarten. In addition, prekindergarten standards have been promulgated by COMAR 13A.06.02. which define teacher and program standards.

What is *Preschool for All*?

Preschool for All is a statewide initiative to expand access to prekindergarten to all four-year olds in Maryland.

Does *Preschool for All* have a statutory authority?

No. However, the General Assembly and the Governor adopted HB 1466 to establish a Task Force on Universal Preschool which was charged to submit a report and recommendations to the Governor. The report proposes expanding access to prekindergarten to all four-year olds by 2014 in diverse learning settings (e.g. child care, nursery school, Head Start) and maintaining the same standards promulgated by the existing prekindergarten regulations (COMAR 13A.06.02). *Preschool for All* has been adopted as the signature name for the expansion of prekindergarten to all four-year-olds.

How does *Preschool for All* relate to the Bridge to Excellence mandate for prekindergarten?

The Bridge to Excellence mandate assures access to prekindergarten for all eligible four-year olds. Preschool for All expands access to prekindergarten for four-year olds who are not eligible under the Bridge to Excellence mandate. The Task Force on Universal Preschool Education charged MSDE to develop a business plan which outlines such an expansion.

Who will be eligible under *Preschool for All*?

All four-year olds whose fourth birthday is on or before September 1 will, eventually, be eligible. However, the state may decide to phase in the eligibility for four-year olds. As a first step, the Preschool for All business plan calls for gradually increasing the eligibility to 300 % of the Federal Poverty Guidelines or \$52,800 for a family of three.

What are the estimated costs for *Preschool for All*?

The estimated costs per child, including base and enhancement costs, for half-day prekindergarten are \$2,705 and \$5,308 for a full-day prekindergarten block. The total additional costs for prekindergarten for families at or below 300% of the Federal Poverty Guidelines are \$31,958,226, with a state share of \$22,370,758 and a local share of \$9,587,468. The additional total estimated costs for providing prekindergarten to all (i.e., 57,000 four-year olds) would be \$114,929,926 with a state share of \$80,450,948 and a local share of \$34,478,978.

Does eligibility mean that prekindergarten is free of charge?

Yes. Currently, four-year olds, eligible under the Bridge to Excellence mandate, have access to free half-day or full-day prekindergarten (local school system discretion). *Preschool for All*, as proposed, would extend the access free of charge for any four-year old whose family household income is at or below 300% Federal Poverty Guidelines. However, MSDE's business proposal does not extend the mandatory eligibility.

What is difference in terms of funding between Bridge to Excellence and Preschool for All?

Under Bridge to Excellence, local school systems allocate funding to provide access to all eligible four-year olds. The increased funding for state mandated programs allows for the implementation of the mandate. *Preschool for All*, as proposed by MSDE, would establish a restricted state fund with formula-based allocations for each jurisdiction. The formula would incorporate the same variables, which were used to establish the allocations for the now-defunct Extended Elementary Education Program (EEEP) funds.

How is Preschool for All defined in terms of quality standards?

All Preschool for All programs, regardless of the setting, must meet the state's prekindergarten regulations.

What institutions would be eligible to receive Preschool for All funds?

Local school systems and any non-public program which has either obtained national or state accreditation would be eligible to apply for *Preschool for All* grants. The state's prekindergarten regulations use the term "qualified vendor."

Currently, MSDE has established an early childhood accreditation project, which recognizes a number of national accrediting institutions. Any eligible applicant must include in its plan provisions of how it intends to meet the *Preschool for All* standards and the state's prekindergarten regulations.

How will *Preschool for All* be funded?

The funding stream for *Preschool for All* will be different from the Bridge to Excellence state mandated programs. MSDE proposes that the state establishes a restricted fund program, and – based on a formula – determine allocations for each of the state's 24 jurisdictions. The fund will be administered by MSDE, similar to the now defunct EEEP fund, and its budget will be subject to the annual budget process. In addition, each jurisdiction will have to provide local matching funds for each of the jurisdiction's applications. MSDE proposes 30% local share for both the base and the enhancement costs. The *Preschool for All* funds will consist of base costs (to cover the basic costs for half-day and full-day sessions) and enhancement costs (to cover the costs for meeting state regulations and *Preschool for All* quality standards).

How will "qualified vendors" under Preschool for All receive grant awards?

As part of the application process, each eligible applicant ("qualified vendor") will have to demonstrate maintenance of effort for the classroom of four-year olds in terms of salary and benefit costs for a classroom teacher and an aide, curriculum and materials of instruction, and any other costs associated with the *Preschool for All* quality standards. In addition, the applicant must peg its current annual tuition rate to the *Preschool for All* base costs. And finally, the award includes the enhancement costs necessary to bring the eligible applicant up to *Preschool for All* quality standards and to meet prekindergarten regulations. The MSDE business plan includes detailed cost descriptions for local school systems, child care centers, nursery schools, and Head Start. In addition, it includes cost per pupil allocations for eligible family child care applicants who have received awards.

How will *Preschool for All* applications be reviewed?

Each applicant must be able to meet the local matching funds, presumably provided by the county councils. Therefore, MSDE proposes that a local review panel, to be established at the discretion of each jurisdiction, would be charged with reviewing all local applications submitted by eligible applicants and determine which of the proposals are to be submitted to MSDE for funding. If any jurisdiction does not submit a sufficient number of applicants in the amount of the total allocation, MSDE will distribute the remaining funds to other jurisdictions within the same fiscal year. After MSDE receives all applications submitted by each jurisdiction, an extensive review process will validate the proposed plan and its budget in terms of meeting the

Preschool for All quality standards and the budgetary requirements. (In fact, MSDE will develop a software program which will calculate each applicant's base and enhancement costs based on the applicants' annual tuition rates and maintenance of effort in terms of personnel and material costs.)

Will successful Preschool for All applicants receive continuation grants?

The *Preschool for All* grants are for each fiscal year and may be continued upon an updated plan approved by the local review panel and MSDE. Continuation of funds is subject to a satisfactory grant performance evaluation conducted by MSDE.

How will the supporting infrastructure for *Preschool for All* be funded?

The Task Force made recommendations with respect to increasing the pool of state certified teachers and qualified assistants, improving the underlying career ladder system, identifying Child Care Credentialing, and addressing the compensation of *Preschool for All* teachers. MSDE has put in place a number of workforce initiatives, using existing state and Federal funds, which would boost the qualifications of early care and education workers. The compensation of state certified teachers in *Preschool for All* prekindergarten would be covered by the program's enhancement costs. In fact, MSDE's software will calculate the range of salaries for public school teachers within their first 5 years of seniority, indexed for inflation for each year, as the basis for the *Preschool for All* teacher salary at non-public programs. The software will also calculate the benefits which must include, at a minimum, health insurance and retirement plans (e.g., 401(k) plans). As the program grows, MSDE will have to submit additional budget requests to improve the pool of certified teachers.

Why is Preschool for All not being proposed as an extension of Bridge to Excellence?

There are two major reasons why *Preschool for All* is being proposed as a separate grant program from Bridge to Excellence. Firstly, as indicated by findings from the Task Force, most local school systems appear to be overextended with the Bridge to Excellence requirements for full-day kindergarten and prekindergarten in terms of capital capacity. Secondly, many families are in need of all-day, year-round early care and education. Most of the families, especially those with household incomes at or below 300% of the Federal Poverty Guidelines, are severely limited in choice of quality programs due to the cost of tuition. A publicly subsidized prekindergarten block will reduce the tuition costs by 22% (for half-day) and 57% (for full-day), respectively. Such a combined program of prekindergarten and care in the same location will provide a more beneficial program for young four-year olds. Thus, an expansion of prekindergarten classrooms, shared between local school systems and non-public school program, would enhance the choice for parents while maintaining the same level of quality.

Attachment B

History of Prekindergarten in Maryland

| April 1980 | Maryland State Board of Education adopts resolution to establish the Extended Elementary Education Program (EEEP) to promote the social, linguistic, and cognitive skills of four-year olds. |
|----------------|--|
| July 2001 | The FY02 funding for EEEP stands at \$19,262,300 and has an enrollment of 20,314 prekindergarteners. |
| May 2002 | Governor Glendenning signs the Bridge to Excellence in Public Schools Act which includes a provision for local school systems to provide prekindergarten to all four-year olds from "economically disadvantaged backgrounds" by school year 2007-08. |
| April 2004 | The Maryland State Board of Education adopts the revised prekindergarten regulations (COMAR 13A.06.02). |
| May 2006 | Governor Ehrlich signs HB 1466 to establish a Task Force on Universal Preschool Education. |
| July, 2007 | Starting FY08, the EEEP fund program becomes defunct and part of the non-restricted Compensation Fund. |
| September 2007 | The program has and enrollment of 27,200 prekindergarteners. |
| December, 2007 | The Task Force submits its report to the Governor. |
| September 2008 | The Maryland State Board of Education reviews the proposed business plan to implement <i>Preschool for All</i> based on the recommendations of the Task Force. |